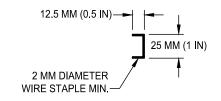
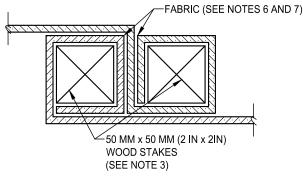
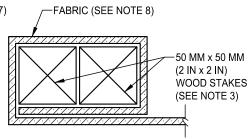


FENCE END DETAIL



STAPLE DETAIL





END STAKE DETAIL

NOTES:

- CONSTRUCT THE LENGTH OF EACH REACH SO THAT THE CHANGE IN BASE ELEVATION ALONG THE REACH DOES NOT EXCEED 1/3 THE HEIGHT OF THE LINEAR BARRIER. IN NO CASE SHALL THE REACH LENGTH EXCEED 150 MM (6 IN)
- 2. THE LAST 2.4 M (8 FT) OF FENCE SHALL BE TURNED UP SLOPE.
- 3. STAKE DIMENSIONS ARE NOMINAL.
- 4. DIMENSIONS MAY VARY TO FIT FIELD CONDITION.
- STAKES SHALL BE SPACED AT 2.4 M (8 FT)
 MAXIMUM AND SHALL BE POSITIONED ON
 THE DOWNSTREAM SIDE OF THE FENCE.
- 6. OVERLAP STAKES, AND FOLD FENCE FABRIC TO ROUND EACH STAKE ONE FULL TURN.
- 7. STAKES SHALL BE DRIVEN TIGHTLY TOGETHER TO PREVENT POTENTIAL FLOW THROUGH OF SEDIMENT AT THE JOINT.
- FOR END STAKE CONDITION FOLD FENCE FABRIC AROUND (2) STAKES (1) FULL TURN AND SECURE WITH (4) STAPLES.
- 9. MINIMUM (4) STAPLES PER STAKE.
- 10. CROSS BARRIERS SHALL BE MINIMUM OF 1/3 AND MAXIMUM OF 1/2 THE HEIGHT OF THE LINEAR BARRIER.

JOINT DETAIL

DATE: 09/22/2007 NOT TO SCALE

REVISION BY APPROVED DATE

CITY OF ELK GROVE - PUBLIC WORKS

SILT FENCE

APPROVED BY:

CITY ENGINEER

10/24/2018 DATE

THE ELK

DRAWING NUMBER

SQ - 5