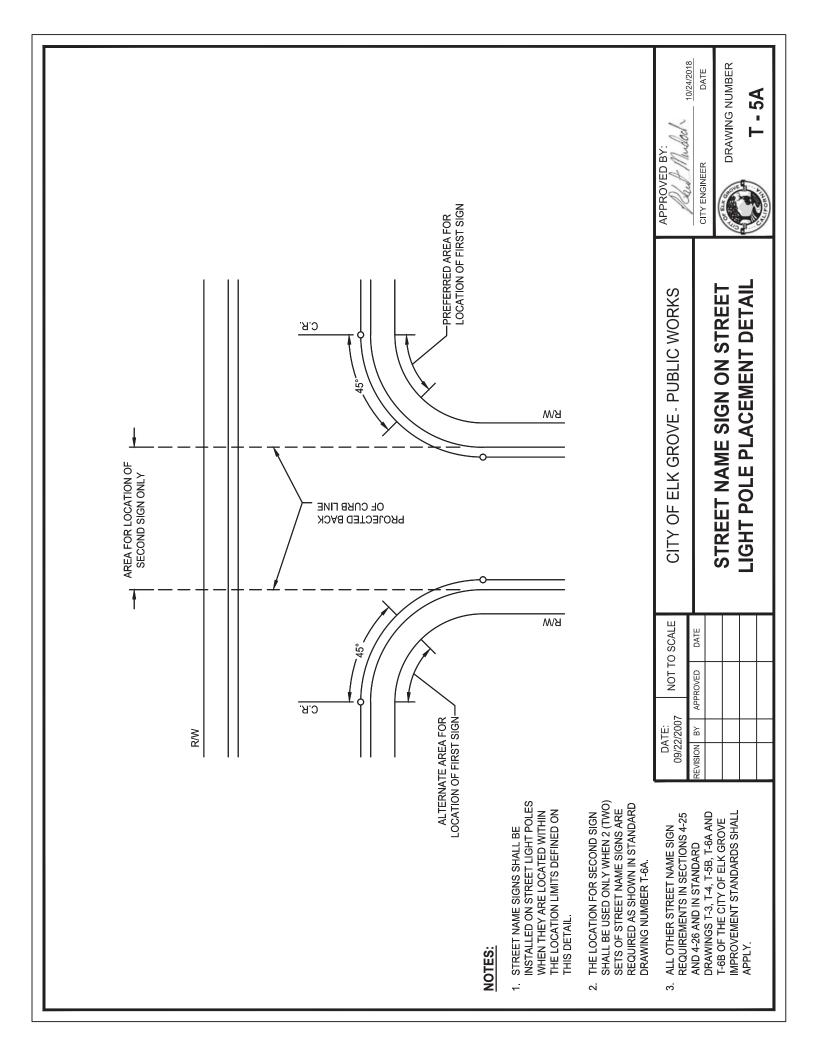
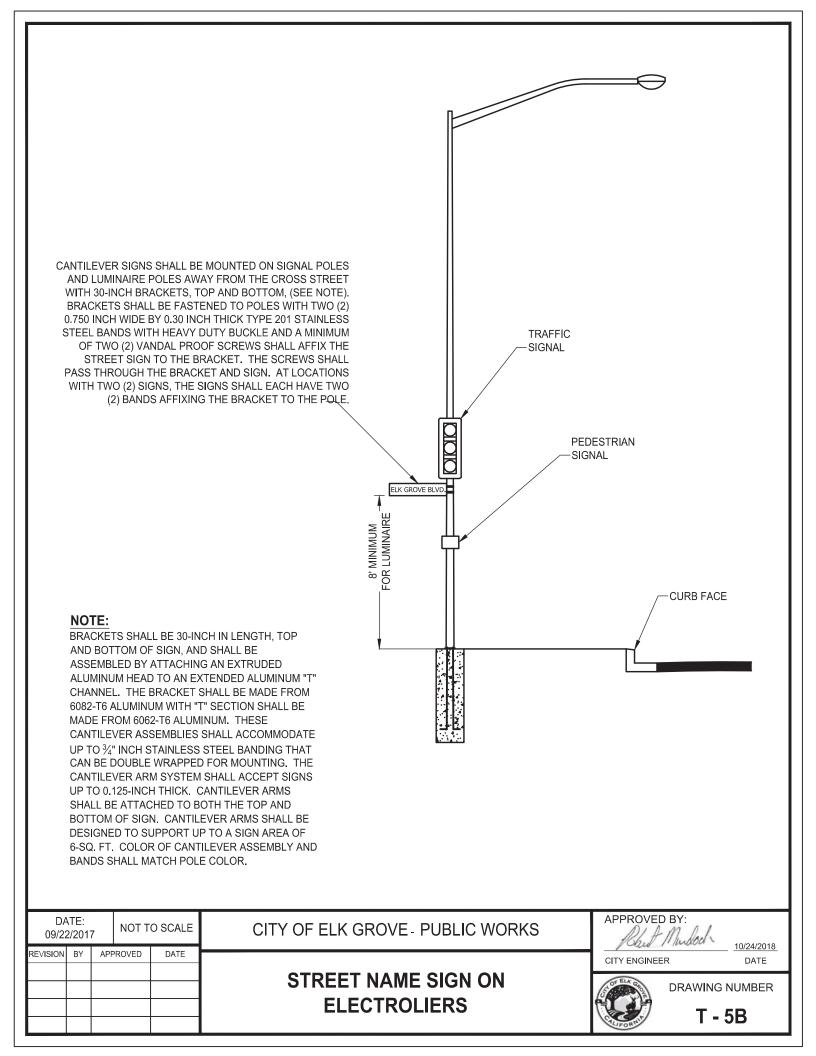
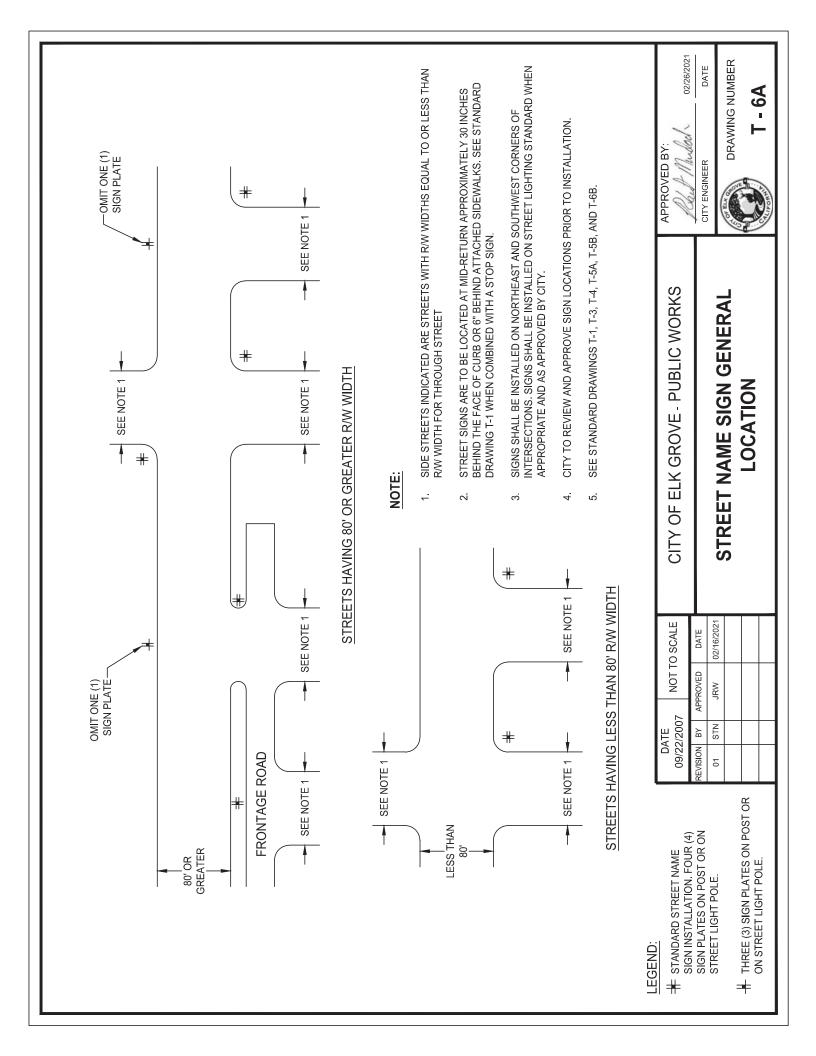


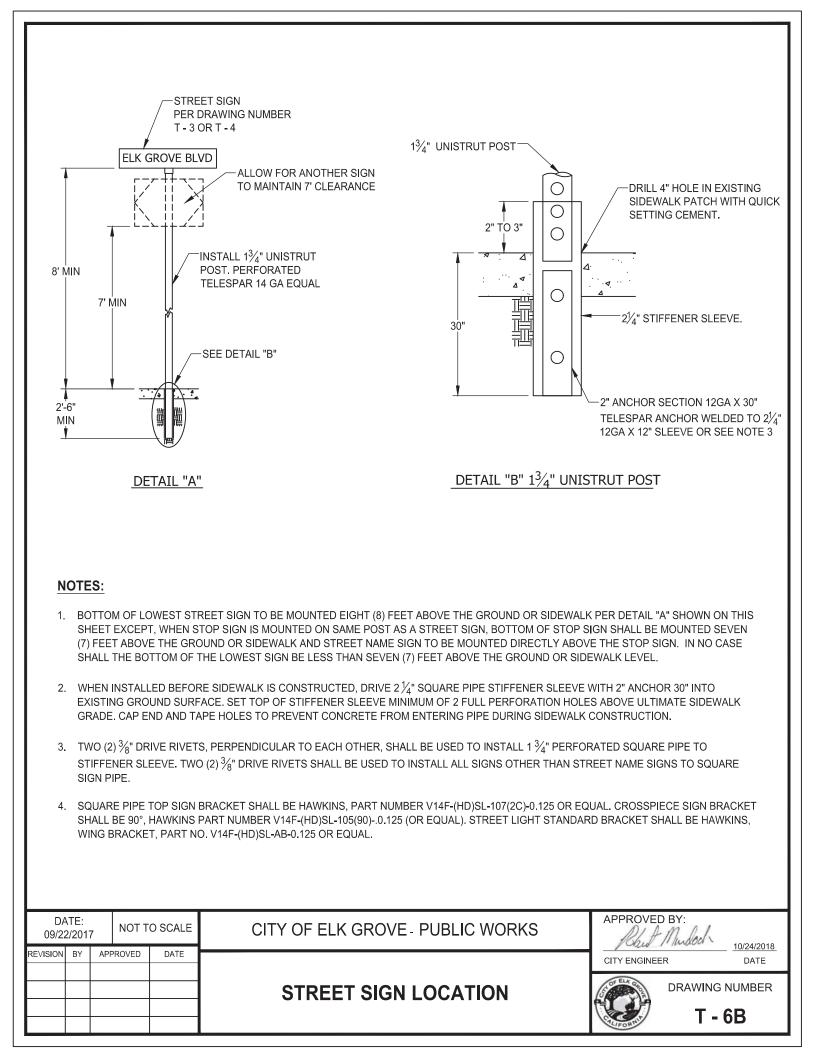
		1)	لي جي	1/2 " BORDER EIK Grove	BLVD 2½"
		SIGN B	MA	L STREET NAME SIGNS SHALL BE 10 INCHES IN HEIGHT, A MINIMUM OF XIMUM OF 48 INCHES IN LENGTH. SIGN SHALL BE 0.125 INCH THICK, AS UMINUM FOR CENTER MOUNTED SIGNS.	
		SHEET		CTIVE SHEETING SHALL BE 3M DIAMOND GRADE OR EQUIVALENT (WH ROCUT (EC) TRANSPARENT OVERLAY FILM (GREEN). NO PRINTED SIGN	
		STREE	T NAMES:	STREET NAMES SHALL BE NO LONGER THAN 14 LETTERS LONG, INCLU USED TO DETERMINE SIGN LENGTH AS SPECIFIED ABOVE.	IDING SPACES AND SHALL BE
		FONTS		RS AND NUMBERS SHALL BE HIGHWAY GOTHIC FONT "D". MINIMUM LE E TO BE USED WITH LONG STREET NAMES IN ORDER TO FIT NAMES ON	
			LOWER CA	SE LETTERS FOR STREET NAMES:4 INCHESE LETTERS FOR STREET NAMES:3 INCHESE LETTERS FOR STREET TYPES (I.E. BLVD, WAY, RD, ST)2 INCHE	S
		CITY LO	(EC) F	OGO SHALL BE 5 INCHES IN DIAMETER ELECTROCUT ILM. A COPY OF THE LOGO CAN BE OBTAINED FROM SSISTANT CITY CLERK.	
		COLOR	E T E	TREET NAME SIGN COLORS SHALL BE AS FOLLOWS: ACKGROUND: GREEN EXT: WHITE ORDER: WHITE ITY LOGO: WHITE	
		LAYOU	T: SIGNS SH	IALL BE DOUBLE FACED (FRONT AND REAR) . LAYOUT SHALL BE AS SH	OWN ABOVE.
		NC	T TO SCALE	CITY OF ELK GROVE - PUBLIC WORKS	APPROVED BY:
REVISION 01	BY STN	APPROV	ED DATE 08/18/2021	STREET NAME SIGN	CITY ENGINEER DATE DATE DRAWING NUMBER

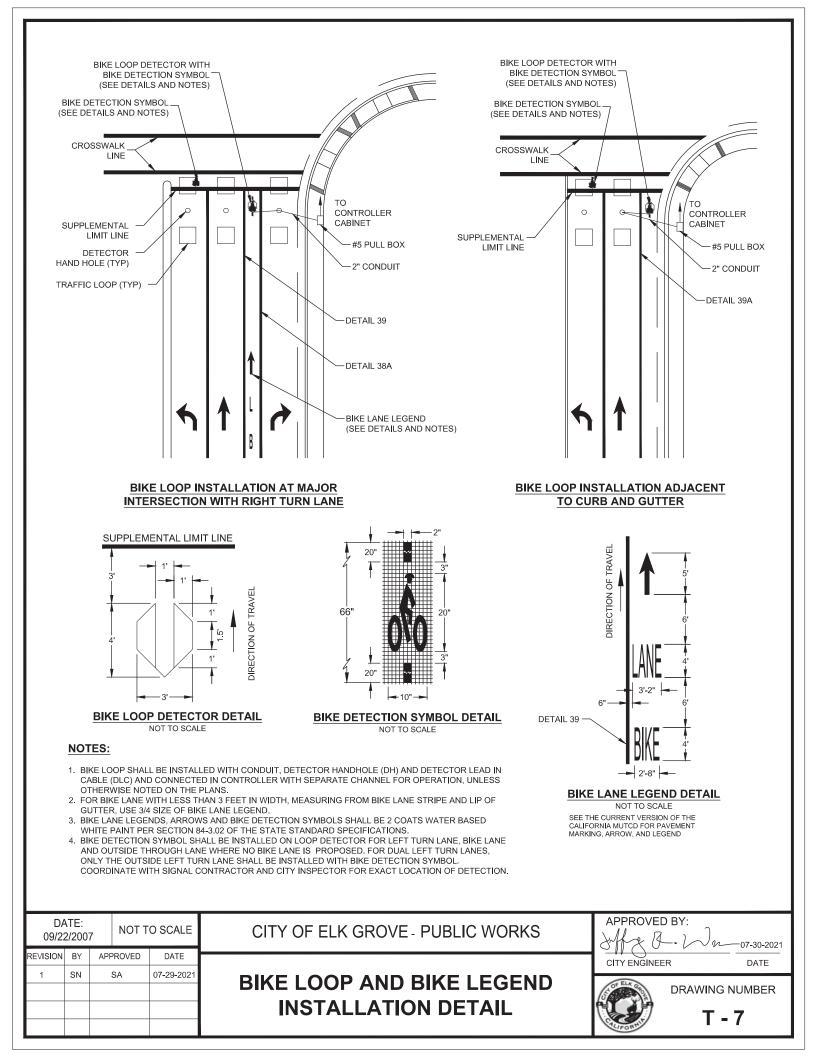
		<u> </u>	1/	BORDER	
		1 1/4"	7	PRIV	
		1	en al an		
			ζ.	SEIk Grove B	
					21/2"
			⊢ − 1 ½	1/2" CORNER RADIUS TYPICAL	1 ¼" '
		SIGN BLAN	MA	STREET NAME SIGNS SHALL BE 10 INCHES IN HEIGHT, A MINIMUM OF 30 INCI (IMUM OF 48 INCHES IN LENGTH. SIGN SHALL BE 0.125 INCH THICK, ASTM ALI IMINUM FOR CENTER MOUNTED SIGNS.	
		SHEETING	. DEELE	CTIVE SHEETING SHALL BE 3M DIAMOND GRADE OR EQUIVALENT (WHITE), O	
		SHEETING		ROCUT (EC) TRANSPARENT OVERLAY FILM (GREEN). NO PRINTED SIGNS ALL	
		STREET N	AMES:	STREET NAMES SHALL BE NO LONGER THAN 14 LETTERS LONG, INCLUDING S	SPACES AND SHALL BE
				JSED TO DETERMINE SIGN LENGTH AS SPECIFIED ABOVE.	
				S AND NUMBERS SHALL BE HIGHWAY GOTHIC FONT "D". MINIMUM LETTER D TO BE USED WITH LONG STREET NAMES IN ORDER TO FIT NAMES ON SIGN I	
				E LETTERS FOR STREET NAMES: 4 INCHES	
				SE LETTERS FOR STREET NAMES:3 INCHESE LETTERS FOR STREET TYPES (I.E. BLVD, WAY, RD, ST)2 INCHES	
				DGO SHALL BE 5 INCHES IN DIAMETER ELECTROCUT	
			(EC) F	LM. A COPY OF THE LOGO CAN BE OBTAINED FROM SSISTANT CITY CLERK.	
		COLORS:	STREET	NAME SIGN COLORS SHALL BE AS FOLLOWS:	
			BACKGF TEXT:	OUND: GREEN WHITE	
			BORDEI CITY LO		
		LAYOUT:	SIGNS S⊦	ALL BE DOUBLE FACED (FRONT AND REAR). LAYOUT SHALL BE AS SHOWN A	BOVE.
					APPROVED BY:
			O SCALE	CITY OF ELK GROVE - PUBLIC WORKS	Sff & D. Wn 08-18-2021
VISION	BY STN	APPROVED SA	DATE 08-18-2021		CITY ENGINEER DATE
				PRIVATE STREET NAME SIGN	DRAWING NUMBER
					T - 4

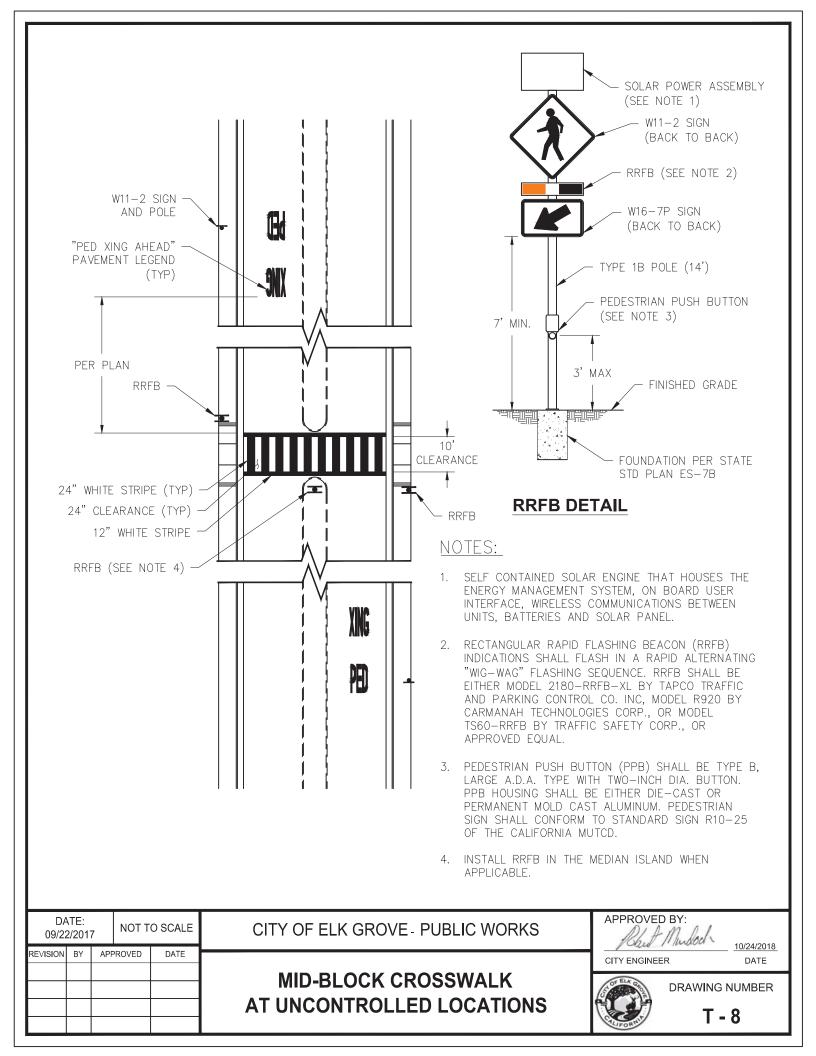




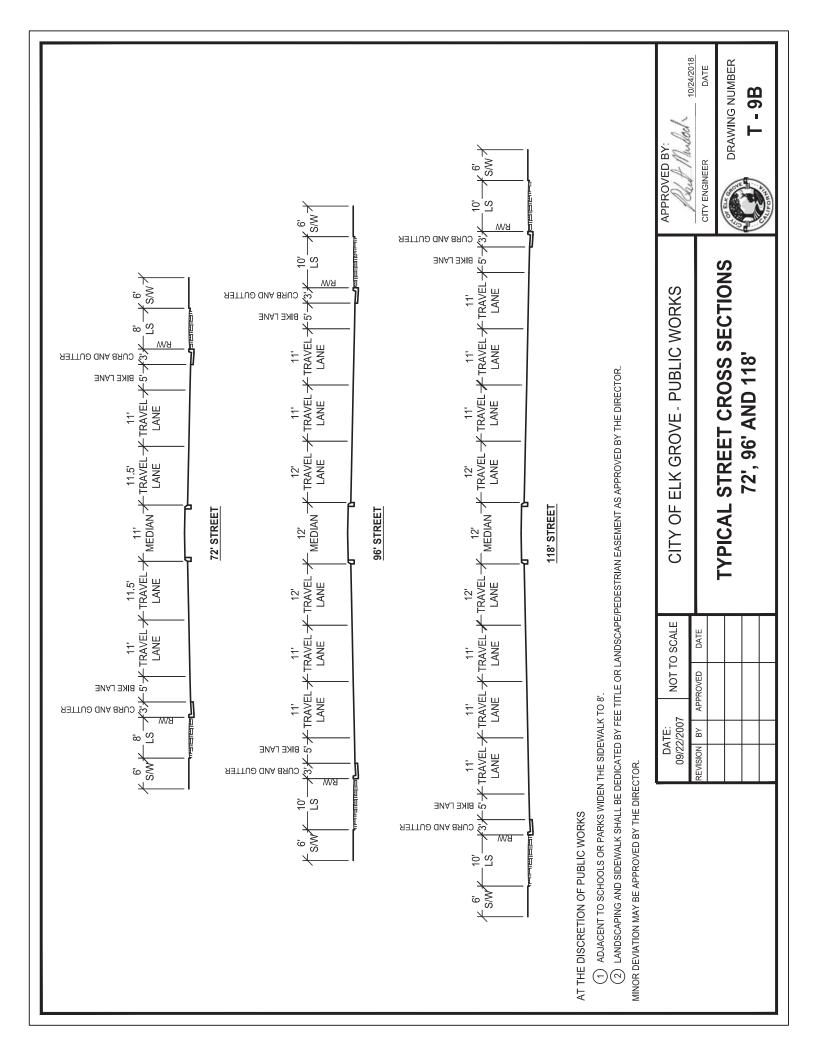


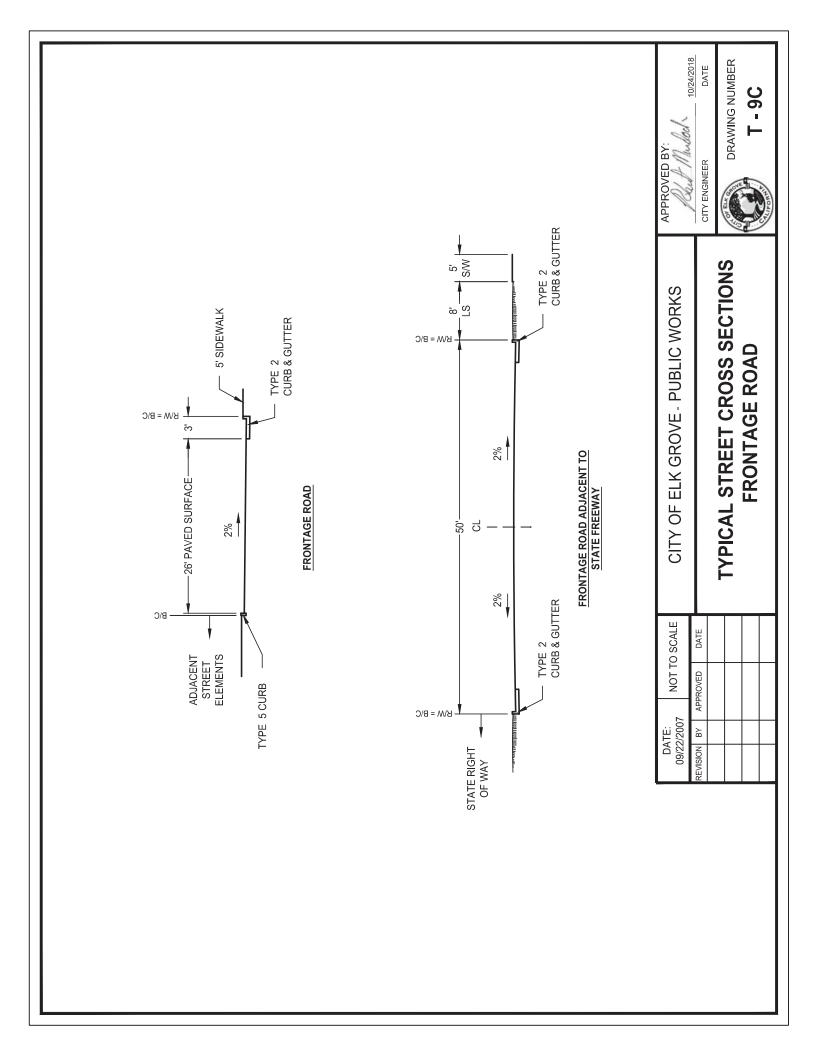


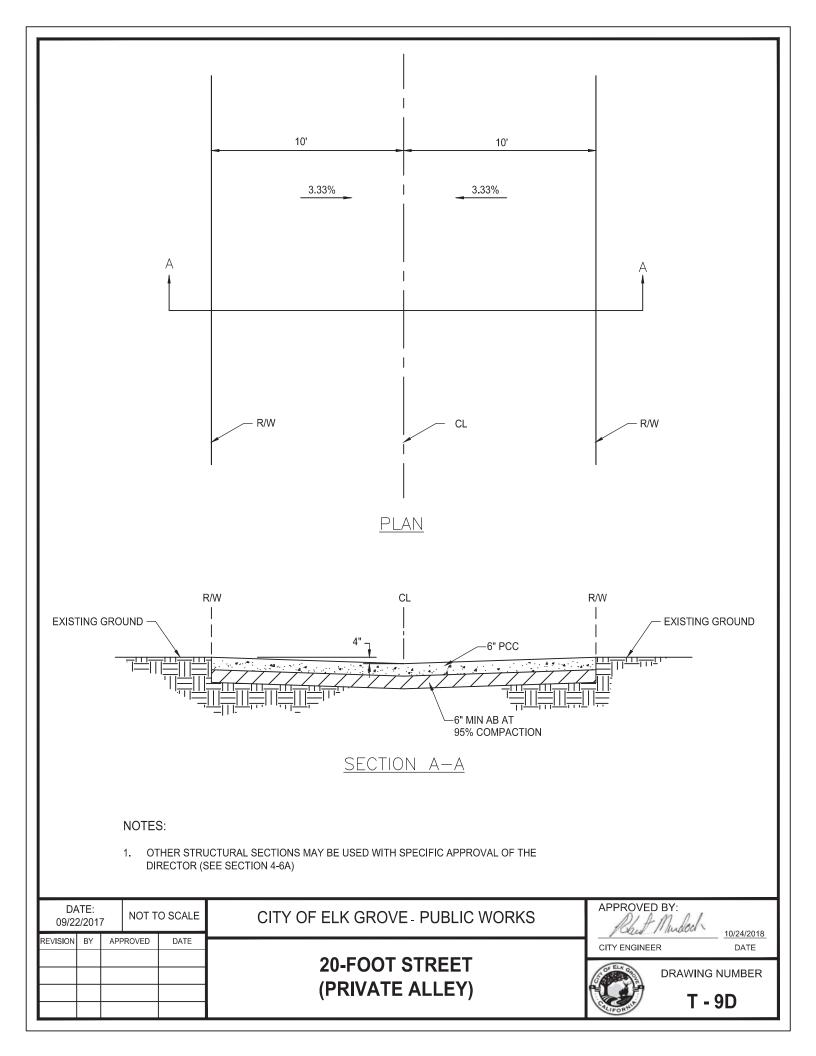


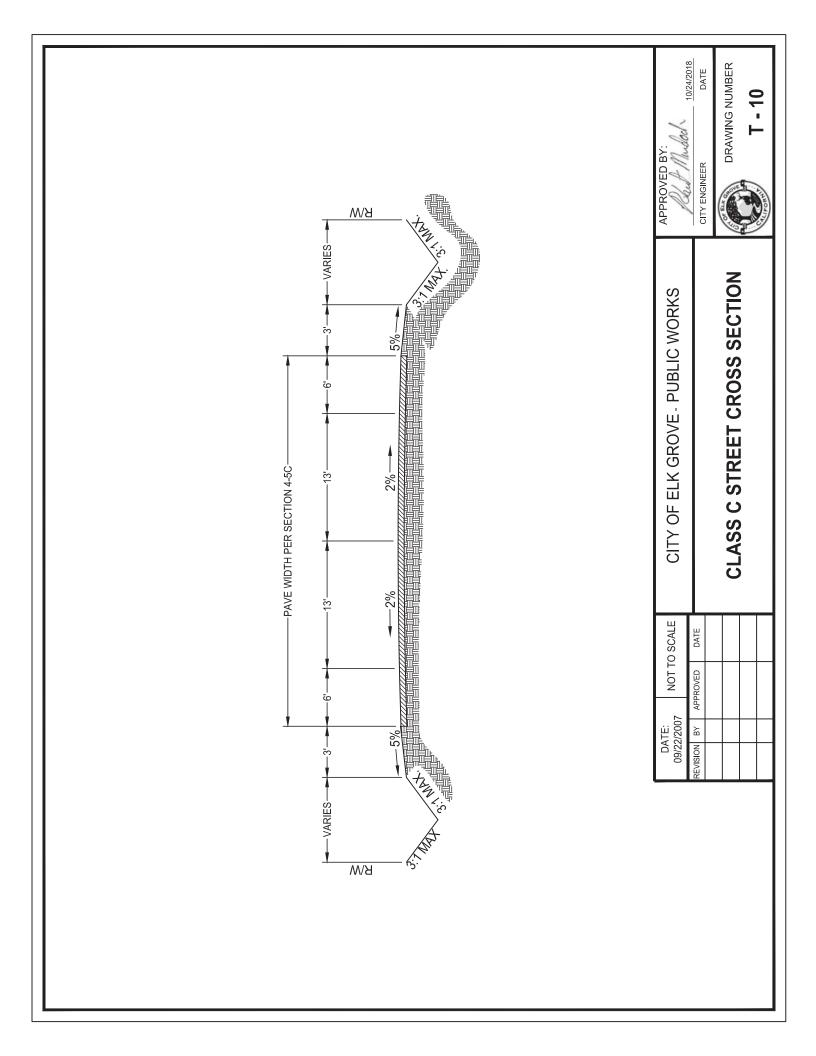


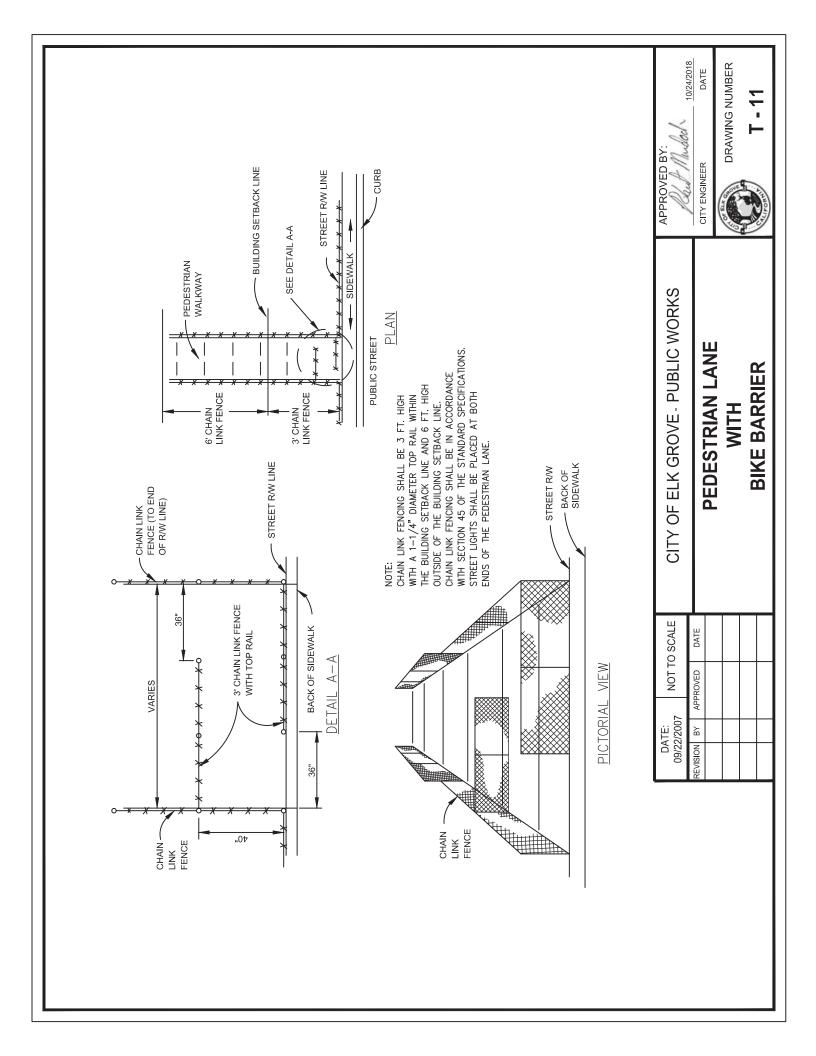
				S/W S/W LANE S/W LANE LANE LANE S/W LANE S/W LANE S/W LANE	-						
				42' STREET ②							
	5' 7' 11' 11' 7' 5' S/W PARKING TRAVEL TRAVEL PARKING S/W Image: Signal of the second										
				46' STREET ②							
				5' 8' 11' 11' 8' 5' S/W PARKING TRAVEL TRAVEL PARKING S/W Ane LANE LANE B B	N N N N N N N N N N N N N N N N N N N						
				⁸ <u>48' STREET</u> ①②	a/C						
					0/8 = M2 & 5'						
	S/W S/W BARKING BARKING LANE LANE LANE LANE LANE LANE LANE LANE										
				50' STREET ①③⑤							
		ROW	5' S/W	6' 11' LEFT TURN 11' 5' 1 BIKE TRAVEL 2' LEFT TURN THROUGH BIKE RIGHT LANE LANE LANE LANE LANE LANE LANE LANE	3' TURN→ 5' NE 8/W						
				68' EXPANDED INTERSECTION ④							
	A T T										
	ALI			JBLIC WORKS							
	(IF PARKII	NG IS NOT N	OLS OR PARKS WIDEN THE SIDEWALK TO 8'. EEDED, PARKING CAN BE CHANGED TO 6' BIKE LANE. EEDED, ADD 12'.							
	(2) 8' OF LAN	NDSCAPING	SEPARATING THE STREET FROM THE SIDEWALK MAY BE ADDED.							
	(NT TO SCHO	EEDED, IT MAY BE REMOVED. MINIMUM RIGHT-OF WAY SHALL BE 40 FEET. OLS OR PARKS WIDEN THE SIDEWALK TO 8'. EEDED, PARKING CAN BE CHANGED TO 6' BIKE LANE.							
	(~		OT NEEDED, REDUCE BY 11'.							
	(ž		DEWALK SHALL BE DEDICATED BY FEE TITLE OR LANDSCAPE/PEDESTRIAN EASEMENT A	S APPROVED BY THE DIRECTOR.						
		0		PROVED BY THE DIRECTOR.							
	ATE 2/201	I7 NOT T	O SCALE	CITY OF ELK GROVE - PUBLIC WORKS	APPROVED BY:						
REVISION	BY	APPROVED	DATE		City Engineer DATE						
01	STN	JRW	02/16/2021	TYPICAL STREET CROSS SECTIONS	(FI)						
				42', 46', 48', 50' AND 68'							
				T2, T0, T0, 00 AND 00	T - 9A						

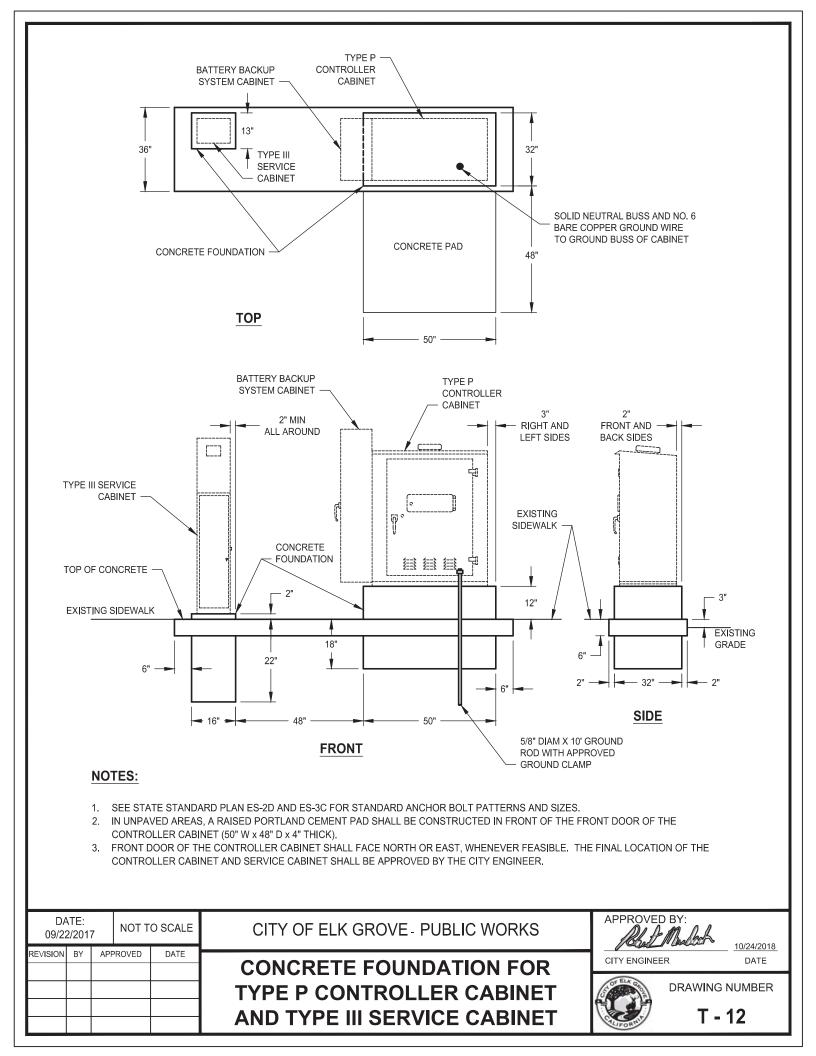





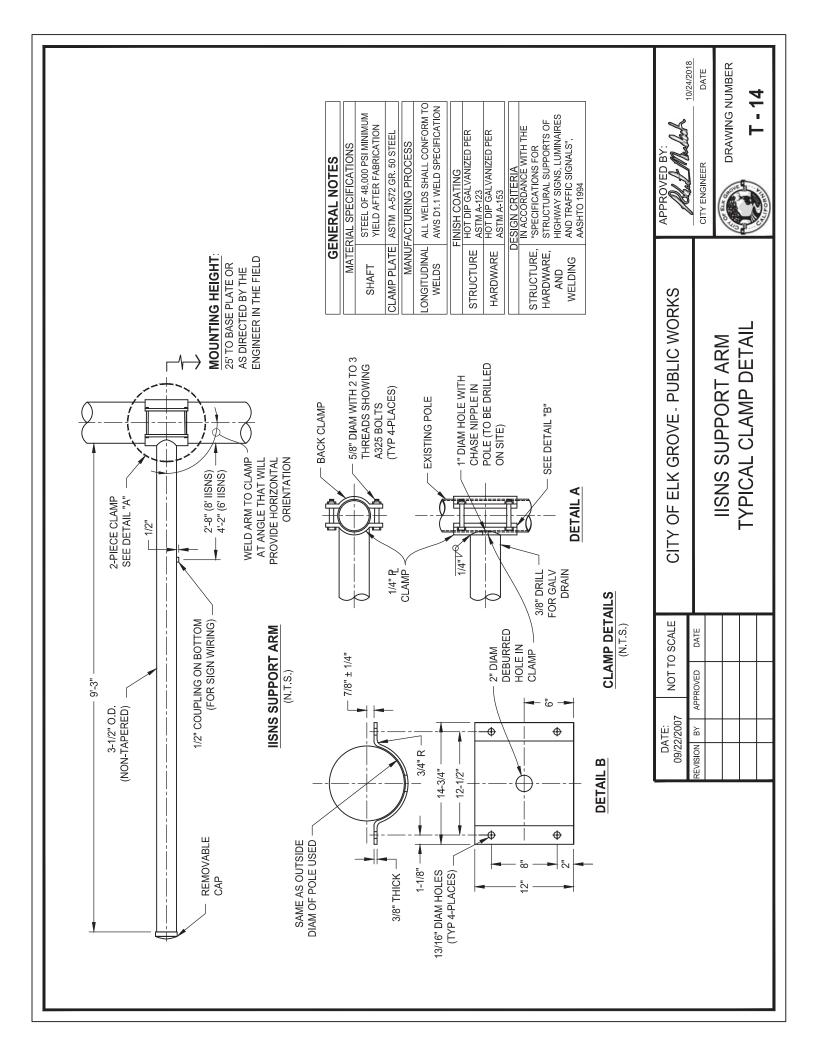












CONDUIT SIZING

CONDUCTOR	EQUIVALENT NUMBER OF #14 A.W.G. CONDUCTORS FOR USE IN CONDUIT SIZING
#12 CONDUCTOR	1.2
#10 CONDUCTOR	1.5
#8 CONDUCTOR	2.3
#6 CONDUCTOR	3
#4 CONDUCTOR	4
#2 CONDUCTOR	5.3
#0 CONDUCTOR	11.5
INTERCONNECT CABLE	18
DETECTOR LEAD-IN CABLE	2.5
EMERGENCY VEHICLE DETECTOR CABLE	2

CONDUIT SIZE	1"	1.5"	2"	2.5"	3"	3.5"	4"
MAXIMUM NUMBER OF #14 A.W.G CONDUCTORS	8	19	31	44	69	91	113

NOTE: MINIMUM SIZE FOR NEW CONDUITS IS 1.5".

SERVICE WIRE MAXIMUM LENGTHS FOR TRAFFIC SIGNALS

WIRE SIZE	LENGTH
#0	576'
#2	360'
#4	224'


CIRCUIT BREAKER SIZING

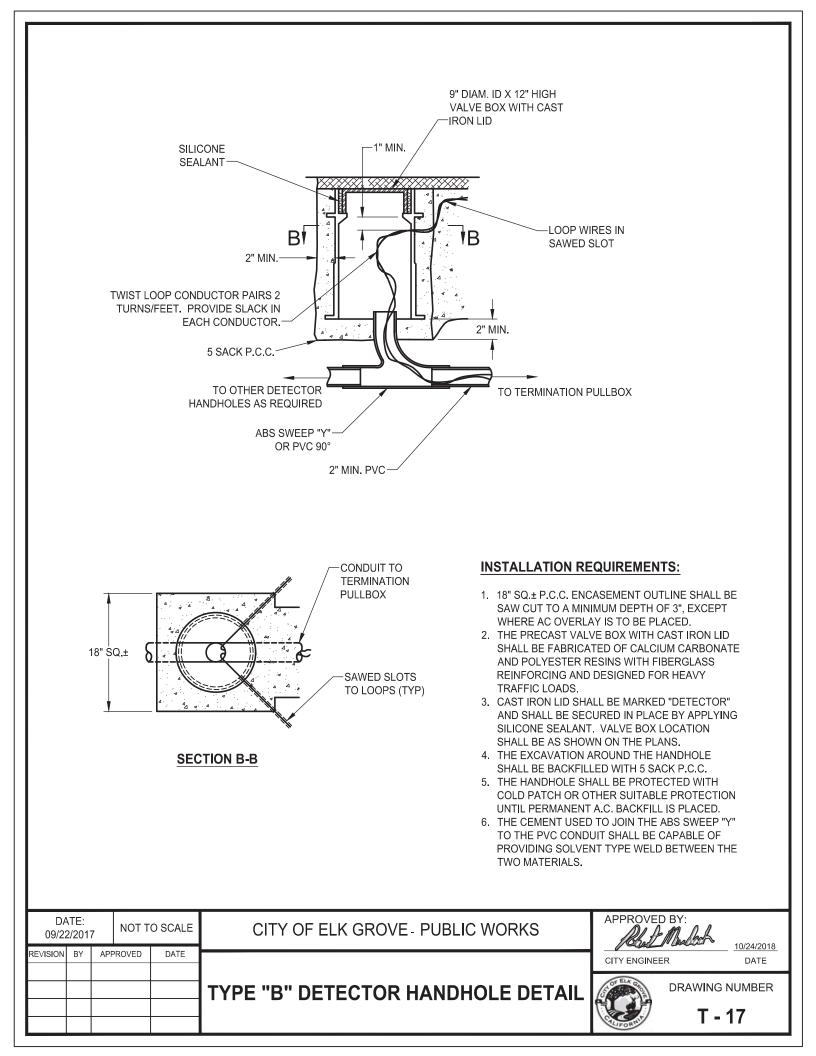
CONDUCTOR SIZE A.W.G.	MAXIMUM CIRCUIT BREAKER AMPERAGE
#2	100
#4	80
#6	50
#8	40
#10	30


NOTE

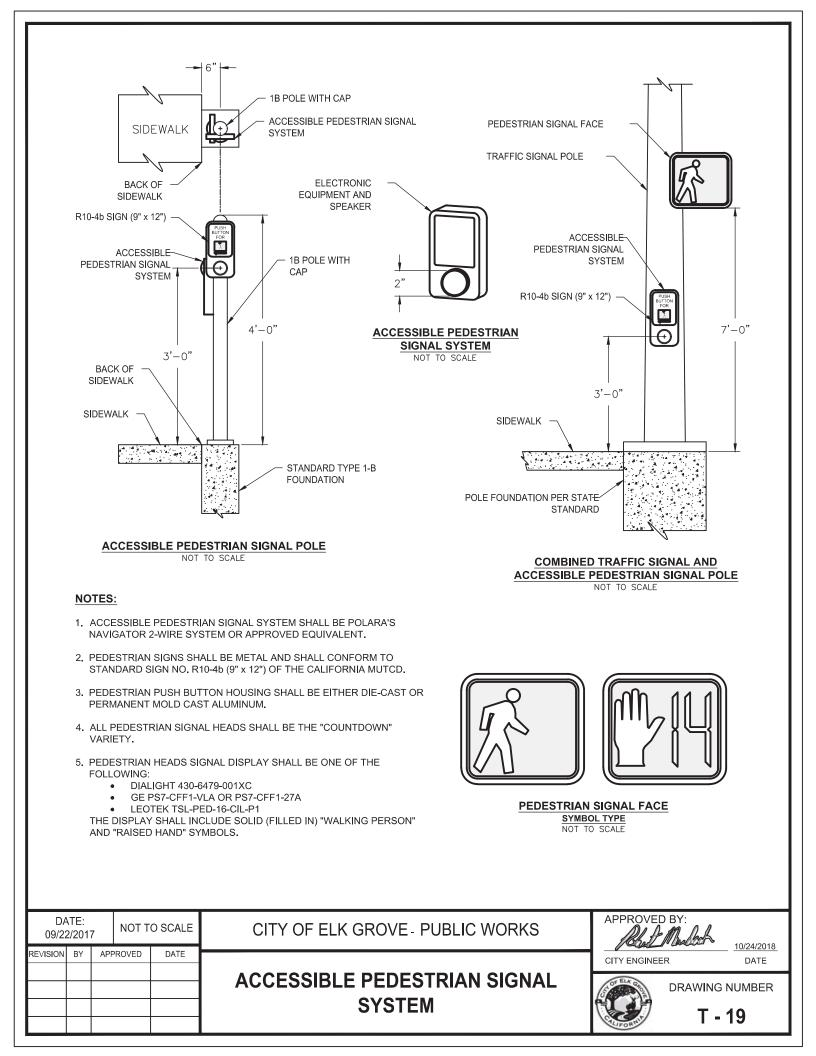
THE BREAKER SIZE SHALL BE DETERMINED BY THE LOAD REQUIREMENTS. MINIMUM BREAKER SIZE IS 30 AMPS.

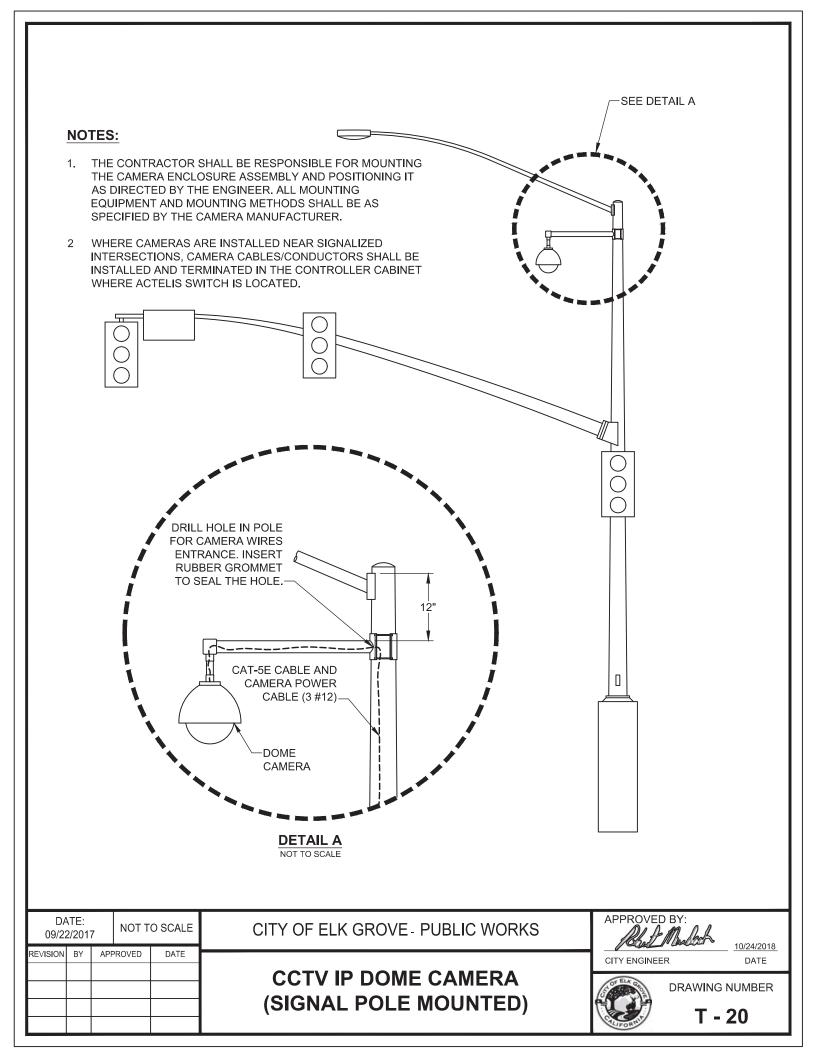
DATE: 09/22/2017		7	NOT TO SCALE		CITY OF ELK GROVE - PUBLIC WORKS	APPROVED BY: Blut Mulloch 10/24/201	
REVISION	BY	APPF	ROVED	DATE		CITY ENGINEER	DATE
					CONDUIT, SERVICE WIRE AND BREAKER SIZING		ing number Г - 15

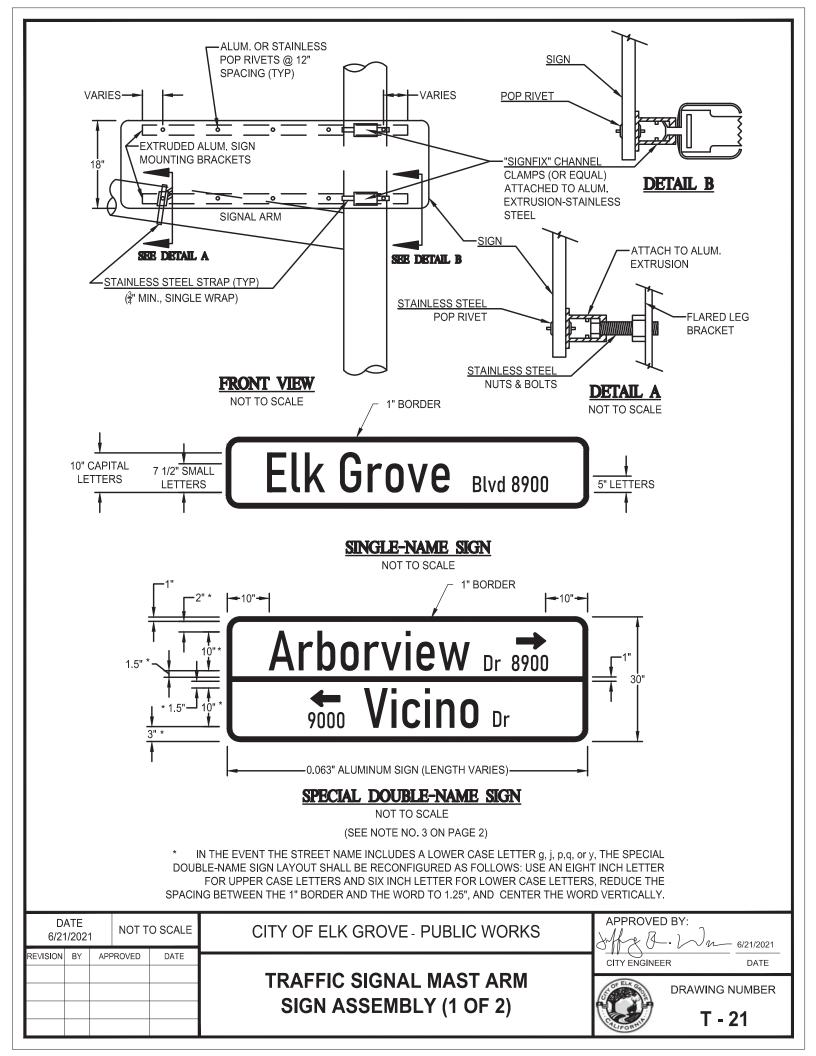












NOTES FOR TRAFFIC-SIGNAL-ARM SIGN MOUNTING:

- 1. ALL MATERIAL FURNISHED SHALL BE RUST RESISTANT. ALL SIGN HARDWARE SHALL BE ALUMINUM AND ANY MOVING PARTS MUST BE MADE OF STAINLESS STEEL TO PREVENT RUSTING.
- 2. THE SIGN MOUNTING EXTRUDED ALUMINUM MOUNTING BRACKETS SHALL BE EITHER MEDIUM ALUMINUM EXTRUSIONS (SIGNFIX PART NO. SX-073) OR LARGER ALUMINUM EXTRUSIONS (SIGNFIX PART NO. SX-0130). EXTRUDED ALUMINUM MOUNTING BRACKETS MUST BE BY SIGNFIX OR MUST BE DIRECTLY ADAPTABLE TO UNIVERSAL SIGNFIX CHANNEL CLAMPS E.P. (PART NO. SX-0220) OR EQUAL. FLARED LEG MOUNTING BRACKET FOR MOUNTING TO POLE OR MAST ARM SHALL BE HAWKINS PART NO. M2G-FUB OR APPROVED EQUAL. THREADED PORTION OF BRACKET SHALL ACCEPT COURSE THREAD 5/16 INCH ALL-THREAD BOLT.
- 3. SINGLE STREET NAME SIGN SHALL HAVE NAME AND SUFFIX CENTERED IN SIGN. SIGNS SHALL BE SINGLE FACE AND FABRICATED ON ALUMINUM BLANKS 0.063-INCH THICKNESS. BLANK SHALL BE 18-INCHES IN WIDTH AND VARY IN LENGTH DEPENDING ON THE NUMBER OF LETTERS OF THE STREET (MIN. OF 6-FEET IN LENGTH). SIGN BLANK SHALL HAVE GREEN ELECTROCUT FILM (EC) OVER 3M DIAMOND GRADE. REFLECTIVE VINYL SHEETING. UPPER CASE LETTERS SHALL BE 10-INCHES AND LOWER CASE LETTERS SHALL BE 7.5-INCHES. ALL LETTERS SHALL BE HIGHWAY FRONT "D". SIGN SHALL HAVE 1-INCH WHITE BORDER COVERING THE ENTIRE EDGE OF SIGN BLANK. CORNERS SHALL BE NEATLY ROUNDED TO A 3-INCH RADIUS. THERE SHALL BE 10-INCHES SPACING BETWEEN BOARDER AND SIDES OF STREET NAME. LETTERS SHALL BE SPACED A MIN. OF 1.5 INCHES.
- VARIOUS STREETS IN THE CITY CHANGE NAMES AT MAJOR INTERSECTIONS. SIGNS THAT DESIGNATE DIFFERENT NAMES SHALL BE MADE AS PER STANDARD DRAWING NO. T-21, PAGE 1.
- 5. ALL SIGNS SHALL BE APPROVED FOR CONFORMANCE BY THE CITY OPERATION AND MAINTENANCE STAFF PRIOR TO INSTALLATION. TO SCHEDULE AN INSPECTION PLEASE CALL (916) 687-3005.

DATE 6/21/2021		I NO	NOT TO SCALE		CITY OF ELK GROVE - PUBLIC WORKS	APPROVE	DBY: Wr 6/21/2021
REVISION	BY	APPROV		/ED DATE	CITY ENGINEER DATE		
					TRAFFIC SIGNAL MAST ARM SIGN ASSEMBLY (2 OF 2)		DRAWING NUMBER T - 21

