



ELK GROVE LIBRARY & CULTURAL ARTS FACILITY MASTER PLAN

City Council Meeting 01

August 22, 2018

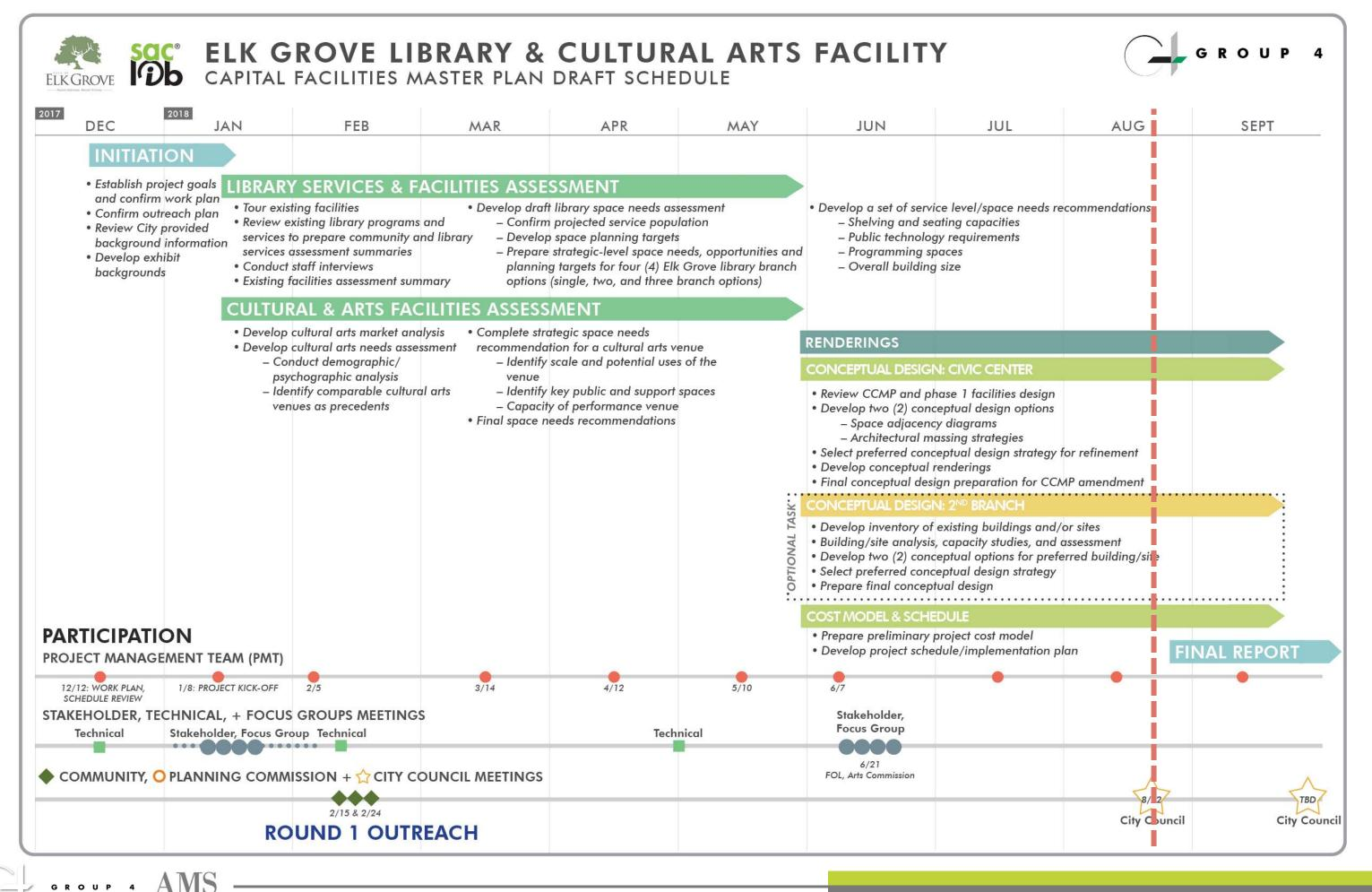






AGENDA

- 1. Project and Schedule Updates
- 2. Elk Grove Libraries Today
 - a. Facility Assessment and Usage Data
 - b. Customer Mapping
- 3. Community Outreach Summary
- 4. Elk Grove Libraries: Draft System Strategies
 - a. Options Review
 - b. Civic Center Site Recommendations
- 5. Next Steps



3

ELK GROVE LIBRARY & CULTURAL ARTS FACILITY M.P.

Comparable Statistics – Sacramento Public Library





service branches are significantly higher than Elk Grove's outdated facilities:

Both Valley Hi and North Natomas receive nearly twice (2x) as many visits per capita as Elk Grove and Franklin Libraries

Grove and Franklin Libraries

Library usage for SPL's newer full

Valley Hi's circulation per capita is nearly twice (2x) the amount as Elk

Comparable Statistics – Neighboring Communities



Riley Library, Roseville



Arthur F. Turner Community Library, West Sacramento

JURISDICTION	SERVICE POPULATION	EXISTING LIBRARY SF	SF/RESIDENT
Elk Grove	~174,000	~34,000 sf	0.19
Roseville	~136,000	~54,000 sf	0.40
Yolo County	~159,000	~70,000 sf	0.44
Solano County	~380,000	139,000 sf	0.37

*Statistics obtained from California State Library website

Neighboring communities have twice (2x) as much library space compared to Elk Grove





Overview

- Tenant improvements to the spec office building were completed in 2007 _
- Located east of HWY 99, at the entrance to historic downtown Elk Grove on the corner of Elk Grove Blvd.
- 13,785 square feet
- Consistently one of the top five circulating libraries within the system



Service	Curr
Service Area Population	68,200 74,100 area po
Number of Card Holders	40,400 library
Collection Size	52,900
Total Program Attendance*	8,700
Library Visits*	150,90

*Statistics represent July 2017-June 2018

6

ent

- (TODAY)
- (2036) ~9% increase in service opulation by 2036
- 60% of the service area has a card
- (0.8 items per capita)
- **)0** (2.2 visits per capita)

EXISTING SITE & FACILITY ASSESSMENT



Inefficient parking lot layout and inadequate amount of parking spaces





EXISTING SITE & FACILITY ASSESSMENT



Two-story design creates operational and user challenges



space for current patron demand

Lack of adequate collaborative meeting



EXISTING SITE & FACILITY ASSESSMENT



- Quality of building construction does not reflect public library building standards as it was originally designed as a spec office



Identified structural, mechanical, and acoustical issues within the building



Overview

- The library was constructed in 2002 as a joint-use facility operated by the Elk Grove Unified School District and SPL, serving as both a school and public library
- Located west of HWY 99 surrounded by relatively new housing developments
- 19,621 square feet _
- Consistently one of the top five circulating libraries within the system



Service	Curr
Service Area Population	108,40 135,70
	area po
Number of Card Holders	29,800 library
Collection Size	67,000
Total Program Attendance*	10,500 highes
Library Visits*	260,90

*Statistics represent July 2017-June 2018

ent

00 (TODAY) 00 (2036) ~25% increase in service opulation by 2036

) (27% of the service area has a card)

) (0.6 books per capita)

(teen program attendance third st in the system)

)0 (2.4 visits per capita)

EXISTING SITE & FACILITY ASSESSMENT



Building entry somewhat remote from adjacent parking lot, but amount of parking provided is sufficient



Unenclosed technology labs create patron distractions in addition to space deficiencies for both library adjacent school joint-use

EXISTING SITE & FACILITY ASSESSMENT



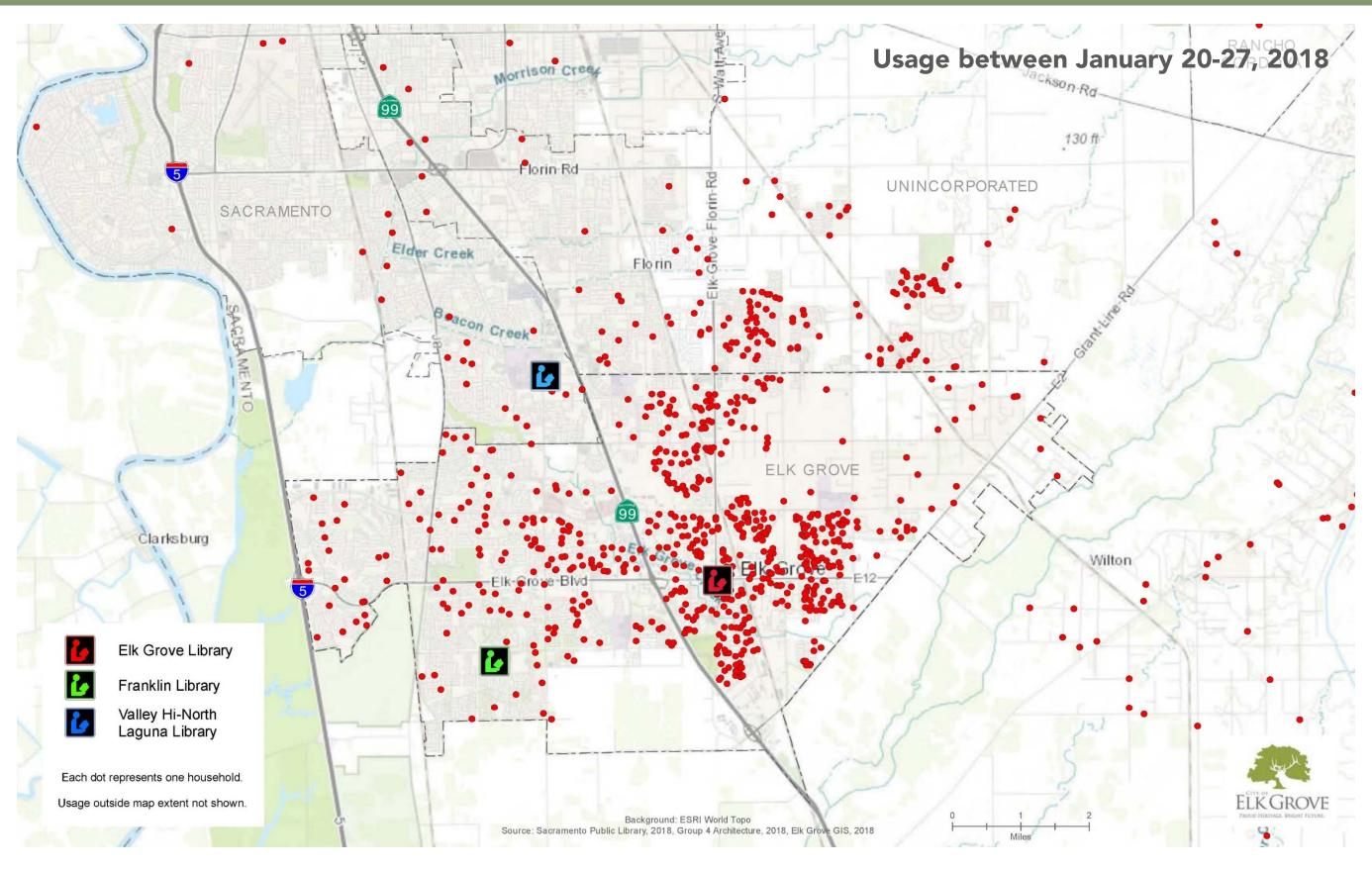
- Open floor plan creates acoustical issues
- Lack of natural daylighting
- Worn finishes and furniture throughout



creates spaces that are uninspiring

Lack of branding in Teen and Children's areas indistinguishable from other areas of the library

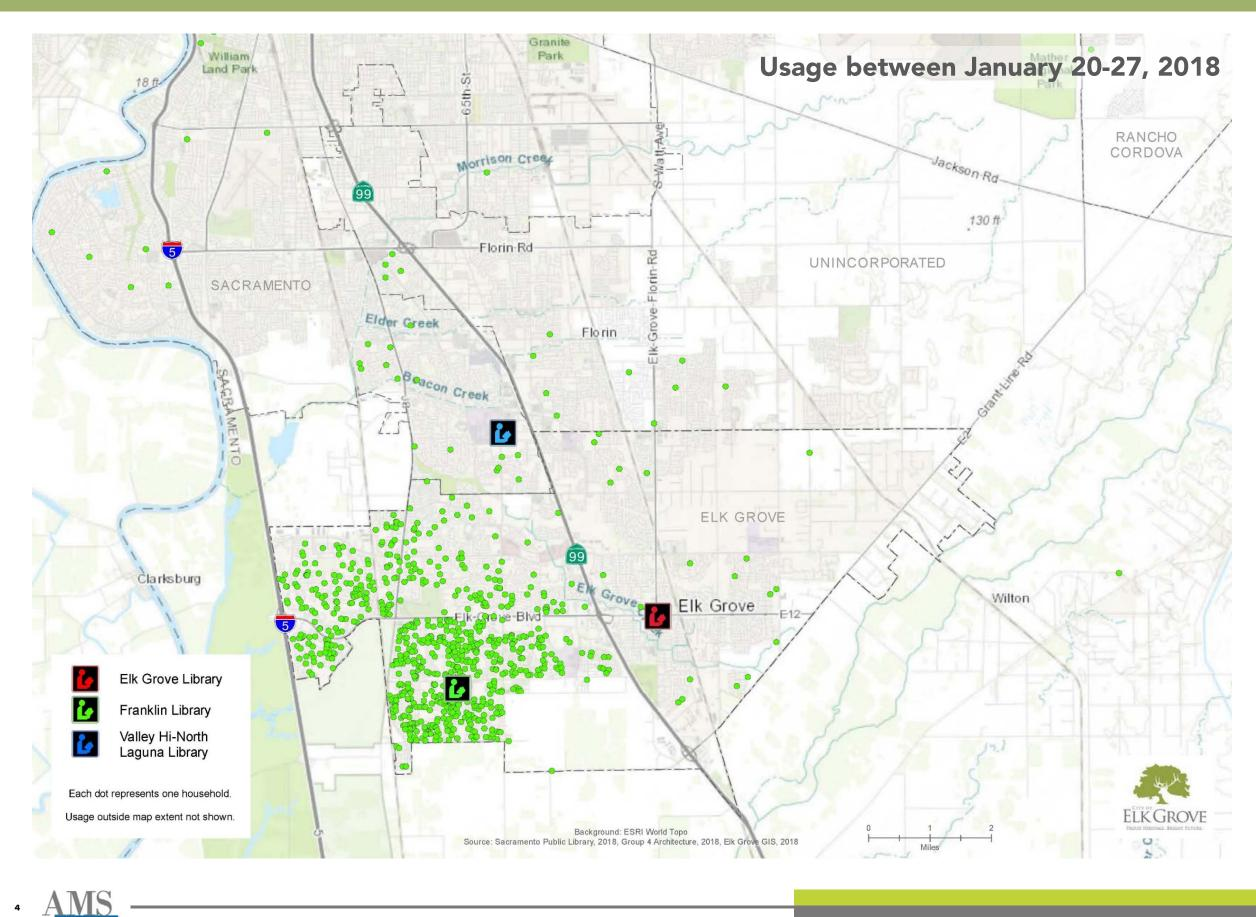
CUITURAI





CUSTOMER MAPPING





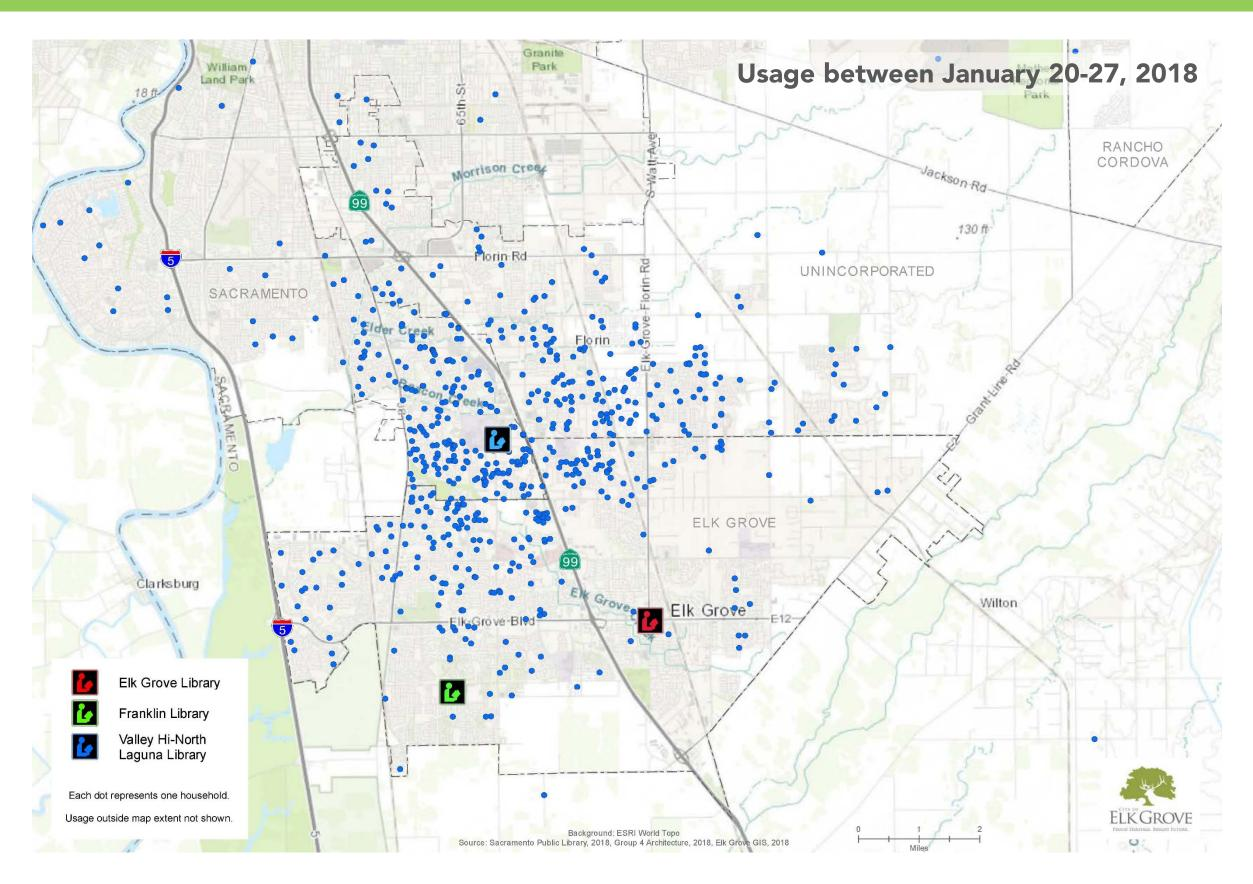
CUSTOMER MAPPING



VALLEY-HI LIBRARY

AMS

GROUP

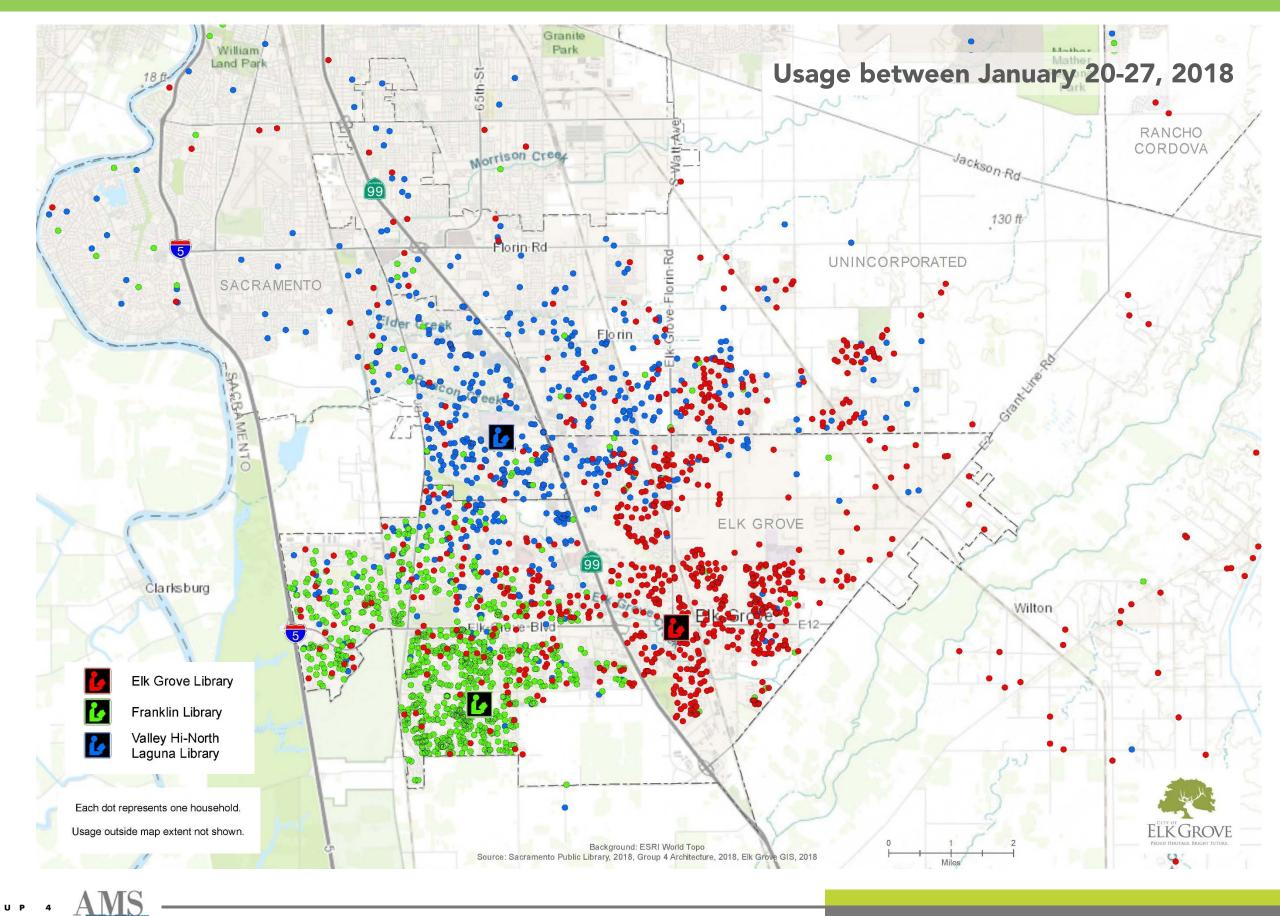


CUSTOMER MAPPING

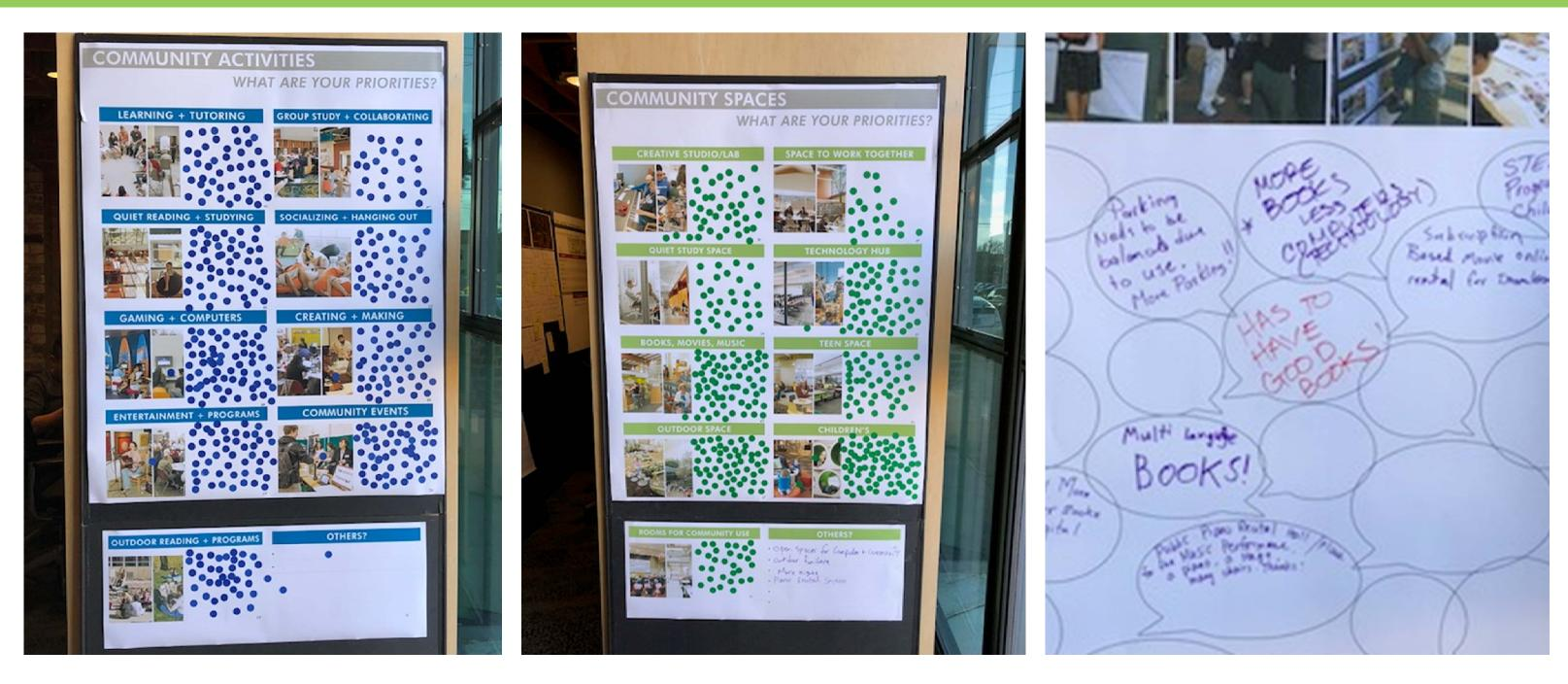


CUSTOMER MAPPING: ALL AREA LIBRARIES

LIBRARY







Online Survey: 444 participants: (224 submitted, 141 opened, 79 partial responses) Community Outreach Events (2/15 & 2/24): ~125 participants **Total: ~569** participants



17

OUTREACH RESULTS







Space for books, movies, and music

Children's space

Technology hub

Quiet study space



COMMUNITY SURVEY RESULTS: TOP FIVE PRIORITIES FOR LIBRARY SPACES

Outdoor space







Community events

Learning + tutoring

Quiet reading and studying

Entertainment + programs



19

COMMUNITY SURVEY RESULTS: TOP FIVE PRIORITIES FOR LIBRARY ACTIVITIES



Group study + collaborating





AMS

Summary – System Strategies

	POPULATION (2036 PROJECTION)*	LIBRARY TOTAL SQUARE FEET	NUMBER OF LIBRARIES	SQUARE FOOT/CAPITA
SPL 2007-2025 Master Plan	~210,000	~108,000	5 total	0.5
Interim Phase	~210,000	~79,000 – 94,000 sf	3 total	0.37 – 0.45
Proposed Strategy	~210,000	~90,000 – 110,000 sf	2-3 total	0.43 – 0.52

*Based on SACOG Information Center July 2016

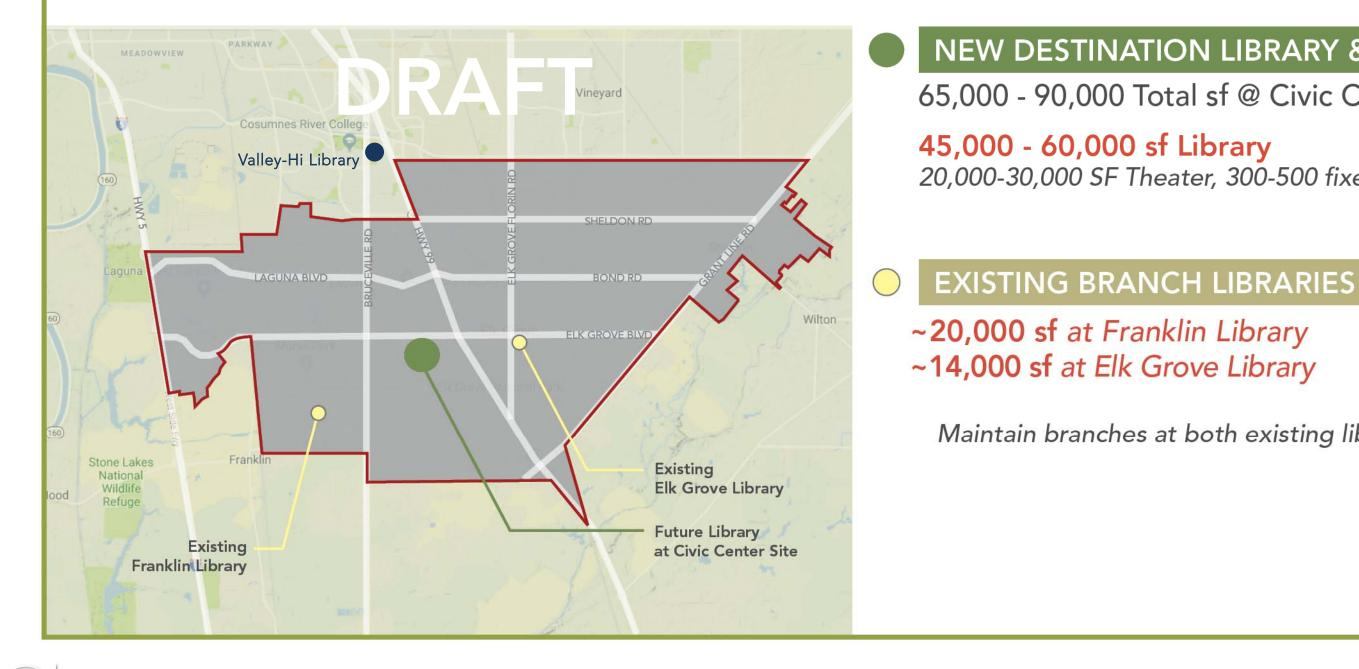
20



INTERIM PHASE

3 LIBRARIES:

1 DESTINATION AND 2 EXISTING BRANCH LIBRARIES



21

SYSTEM STRATEGIES

NEW DESTINATION LIBRARY & THEATER

65,000 - 90,000 Total sf @ Civic Center Site

20,000-30,000 SF Theater, 300-500 fixed seats

Maintain branches at both existing libraries

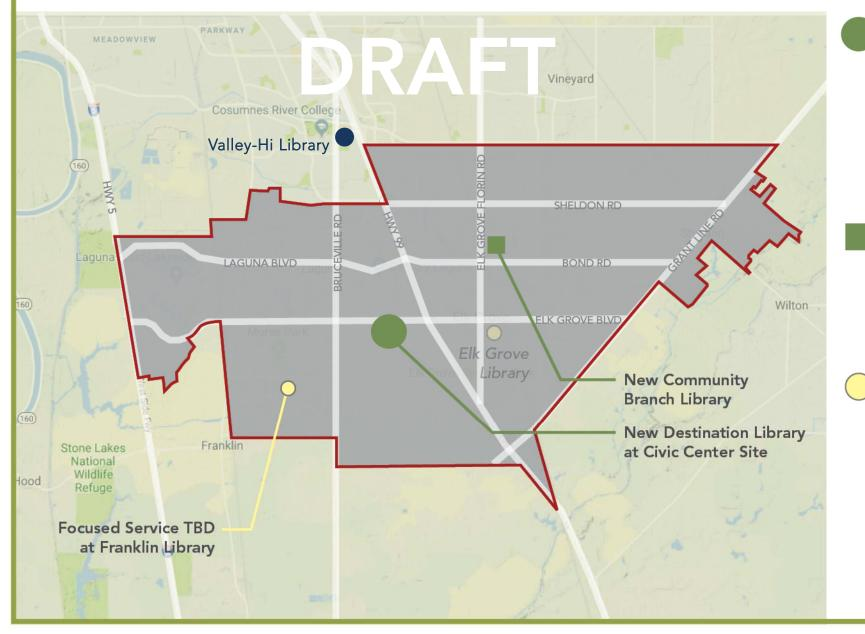




PROPOSED STRATEGY

2-3 LIBRARIES:

1 DESTINATION AND 1-2 BRANCH LIBRARIES



NEW DESTINATION LIBRARY & THEATER

45,000 - 60,000 sf Library

NEW COMMUNITY BRANCH LIBRARY

25,000 - 30,000 sf on Elk Grove east side

EXISTING BRANCH LIBRARIES

20,000 sf at Franklin Library (Focused service TBD) Repurpose Elk Grove Library (Services relocated to new east side branch)

DRAFT

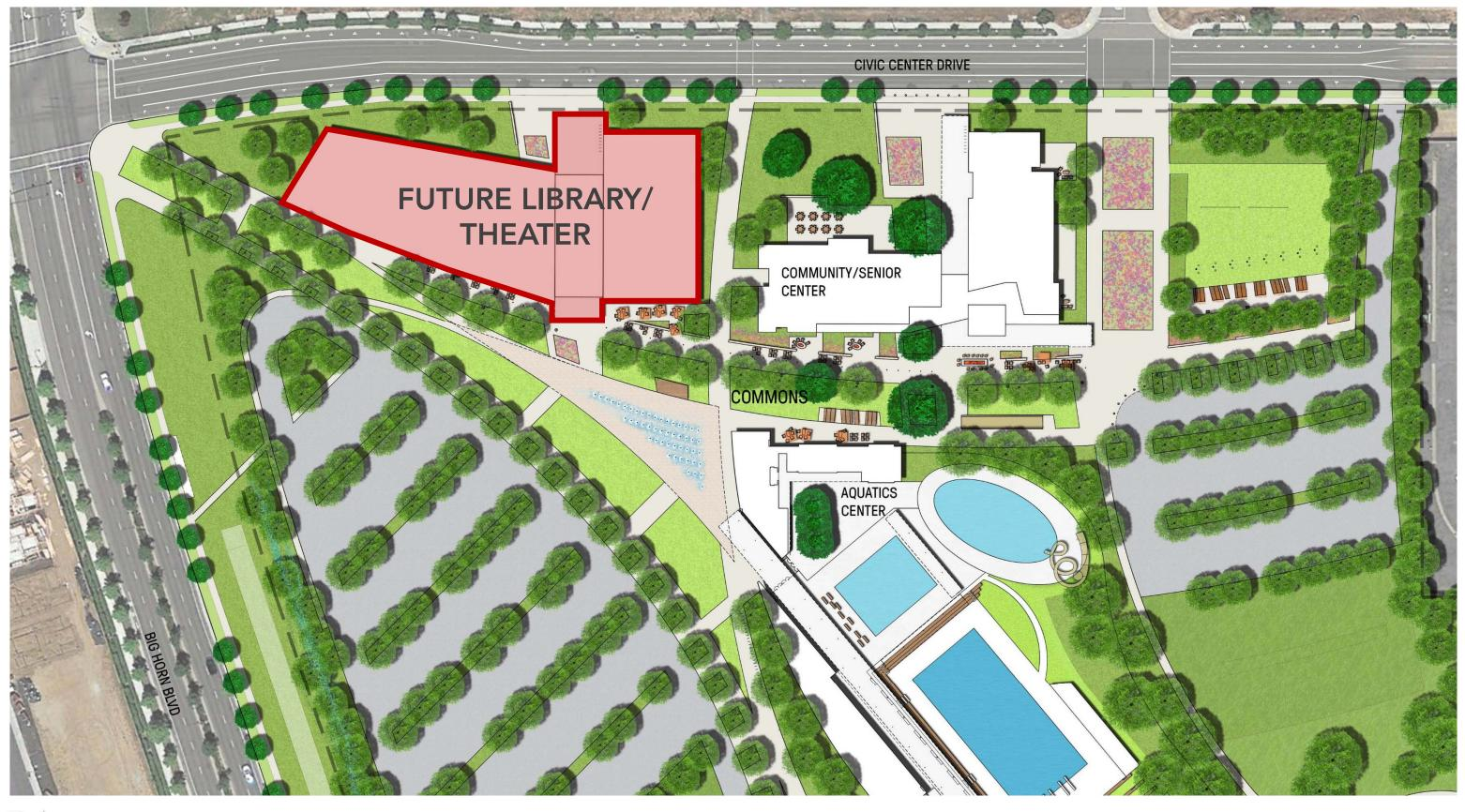
22

SYSTEM STRATEGIES

65,000 - 90,000 Total sf @ Civic Center Site

20,000-30,000 SF Theater, 300-500 fixed seats





AMS GROUP

23


CIVIC CENTER SITE PLAN



\sim 45.000 SF L BRAR

LIBRARY SERVICES

- Seating
- Collection
- Technology
- Family Place
- Quiet Reading
- Multiuse Program Room
- Teen Space
- Children's Space w/ Programming
- Group Study
- Information Services
- Community Gallery
- Friends of the Library
- Collaboration/Maker space
- Small Group Program
- Community Partner Space



24

BASE OPTION



LIBRARY SPACES TRADIT (O

Adult Collections

Area

en

Ū

OUP

GR

AMS







Study ÷ Reading Quiet

S



25



PROGRAM **SPACES**

Multiuse Program Space


Partner Space

GROUP


4

AMS









ELK GROVE LIBRARY & CULTURAL ARTS FAC M. P.

~ 60.000 SF L BRARY

LIBRARY SERVICES

- Seating
- Collection
- Technology
- Family Place
- Quiet Reading
- Multiuse Program Room
- Teen Space
- Children's Space w/ Programming
- Group Study
- Information Services
- Community Gallery
- Friends of the Library
- Collaboration/Maker space
- Small Group Program
- Community Partner Space



REN'S THEATER **STUDIO CREATE TINKER**







27

PROGRAM ENHANCEMENTS



BUSINESS CENTER MEET CO-WORKING ENGAGE





TS -



GROUP 4 AMS





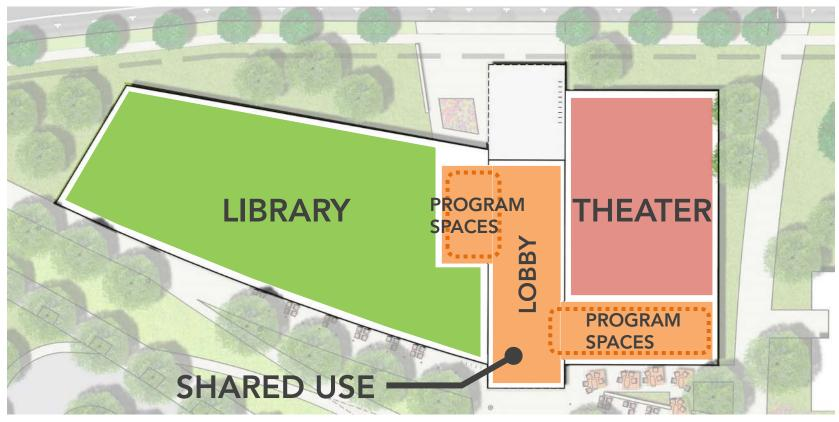









LBRARY & THEATER



POTENTIAL SHARED USE SPACES BETWEEN LIBRARY AND THEATER COMPONENTS:

- Lobby
- **Central Information Desk**
- **Multiuse Program Space**
- Maker Space
- **Opportunity Space**
- Gallery
- **Central Restrooms**







29

SHARED SPACE OPPORTUNITIES



CULTURAL ARTS



Founded on the belief that arts and culture enrich people's daily lives and the communities in which they live...

for the Arts and Entertainment Industries

Established in 1988

- International practice with offices in Connecticut \bullet and California
- Active across the entire spectrum of arts and culture
- Dedicated to rigorous research, objective analysis and sustainable recommendations
- **Strong record of delivering implemented projects**





Bill Blake, Director



Melora Cybul, **Consultant**



Gloria Woodlock, **Research Assistant**



KEY QUESTIONS

What are **the market characteristics?** What is the **context?** How could this project **complement other community goals**? What **facilities** exist and **what needs are** currently unmet? What is the **ideal size and configuration** of a performing arts facility? How could a theater project **connect to a new branch library?** What are the **operational and financial implications**?

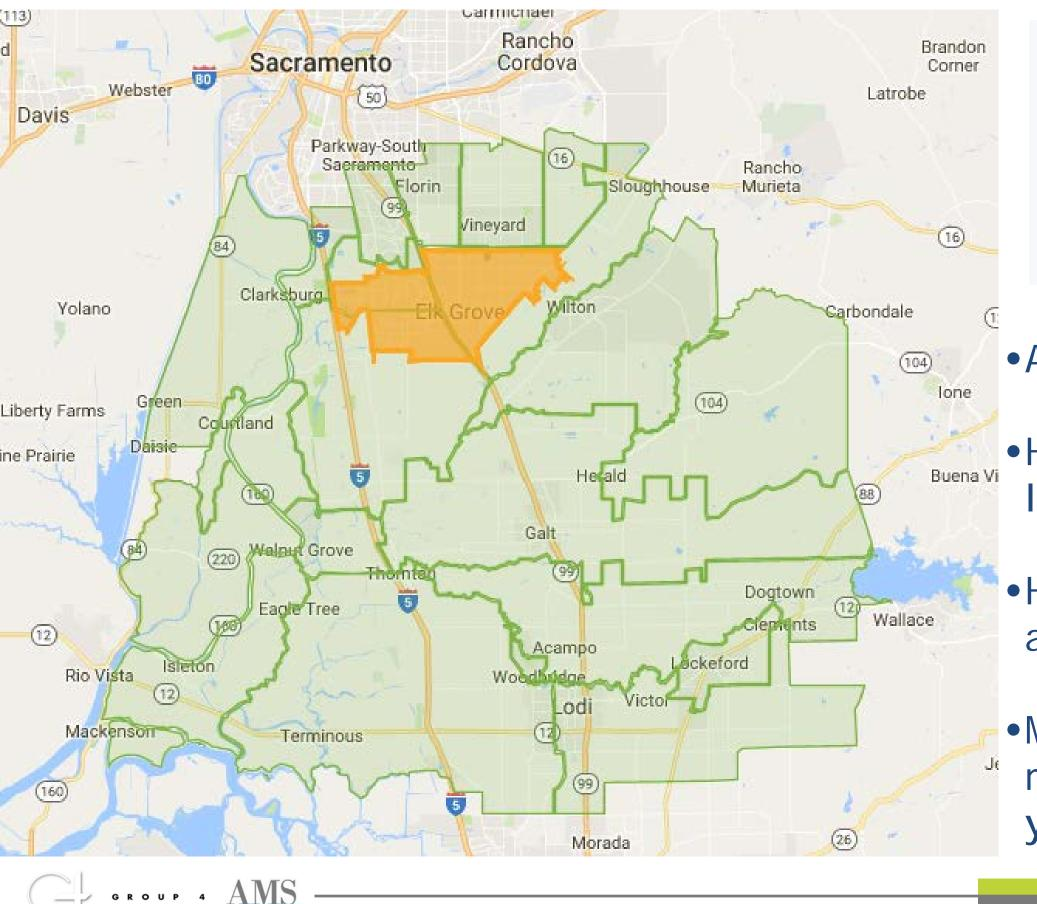




Understanding the Market

Market Analysis Environmental Scan

The market has strong potential for arts consumption



City of Elk Grove Population: 177,000 **Custom Market Area** Population: 512,000

- and racial diversity
- younger

Market Analysis

•An affluent, growing population

 High household incomes and lower housing values

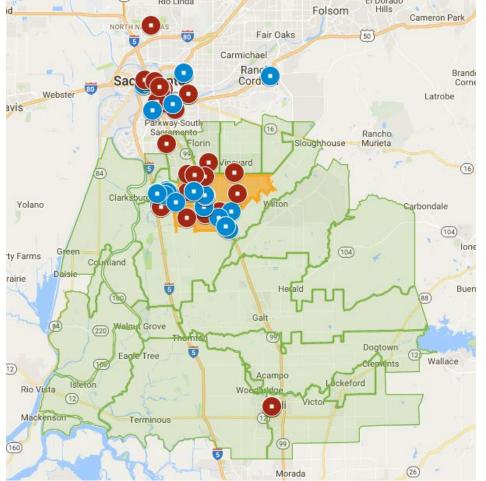
High educational attainment

 Many households have children; market population skews



CULTURAL ARTS

We considered 110 spaces across 50 venues in the Environmental Scan





Key Venues in the Market:

Sheldon High School **Cosumnes Oaks High School** Sun Grove Church Falls Event Center

Laguna Town Hall Bel Air-Wong Family Center Wackford Complex Hutchins Street Square

Benvenuti Performing Arts Center Guild Theater Sierra 2 Center 24th Street Theatre

E. Claire Raley Studios for the Performing Arts



witter Theatre, Auditorium, Black Box, Studio

Environmental Scan



Assessing the Need

Stakeholder Interviews

Interviews with 19 stakeholders Stakeholders included community and civic leaders

User Needs Survey


In the field for four weeks Distributed through local sources and SARTA, SMAC

24 respondents (21 complete and 3 partial responses)

Analysis for each question was completed on the total responses per question

300-500 FIXED SEAT THEATER









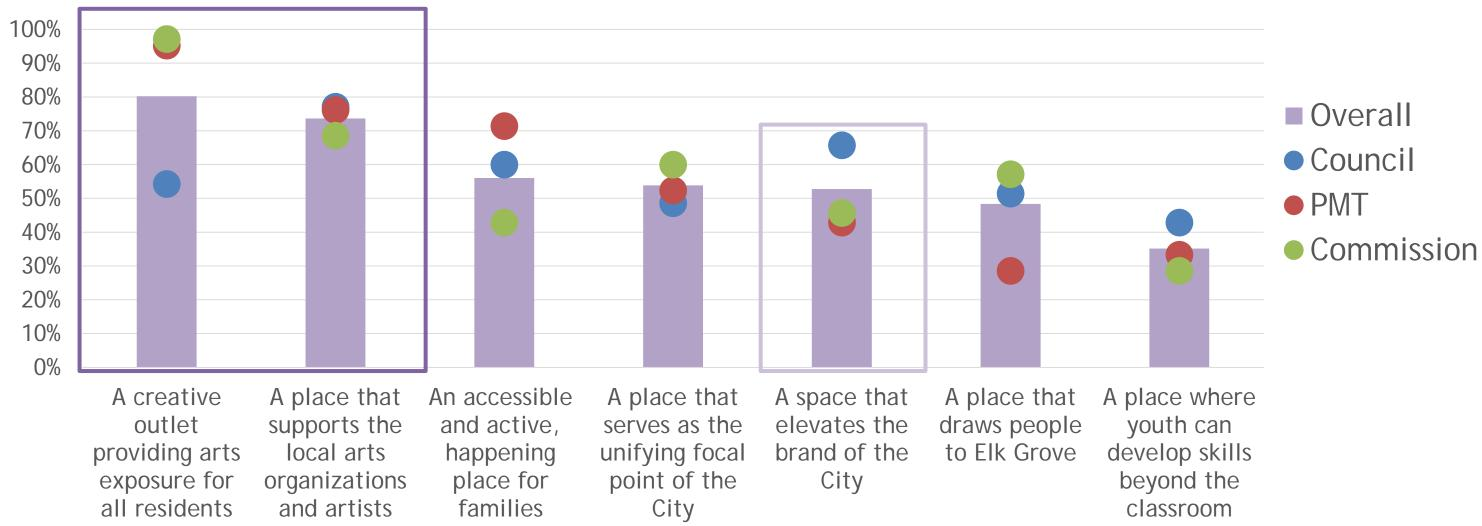




Defining Success



Two success statements are most prominent



Elk Grove Residents, Specifically Families

- ✓ Presented Series/Touring Content
- ✓ Family-oriented programming
- ✓ Activities for youth
- ✓ Activate the space(s) to minimize "dark" days

Arts Organizations and Artists


✓ Resident Company and/or Partners \checkmark Promote access to the calendar and space(s) for community users, especially cultural

Prioritization scores are weighted and normalized based on values assigned to each success statement

FLK GROVF LIBRARY & CULTURAL ARTS FAC

Success Statements

A presented season might include...



Activity Profile





Learning from Comparables

Activity/Operational Implications

CULTURAL ARTS

Rancho Cucamonga, CA Victoria Gardens Cultural Center and Lewis Family Playhouse

Pleasanton, CA **Firehouse Arts Center**




Vacaville, CA Vacaville Performing Arts Theatre



AMS

Parker, CO PACE Center Parker Arts





Activity Profile

Everett, WA **Everett Performing Arts Center**

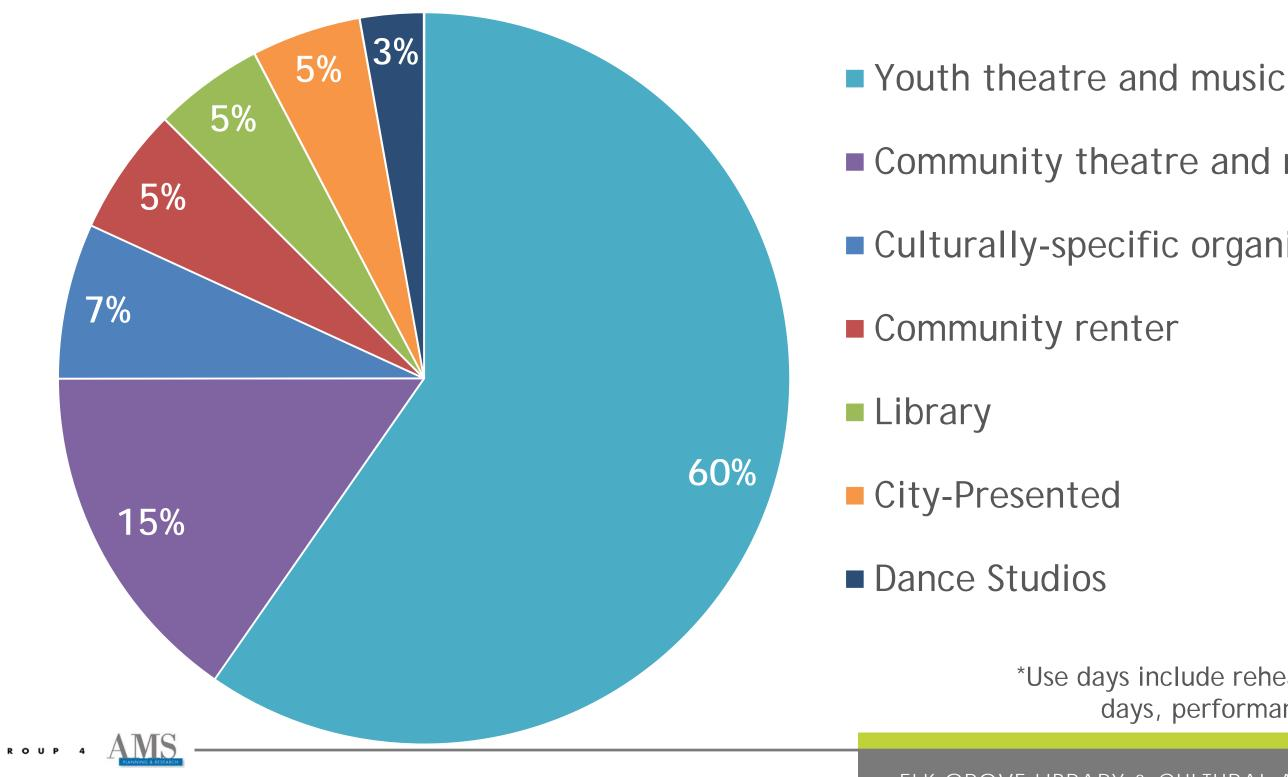


Kirkland, WA **Kirkland Performance Center**



An estimated 34,000 people will attend over 100 performances and events in the new theatre

Use Days by Activity Type (n=250)*



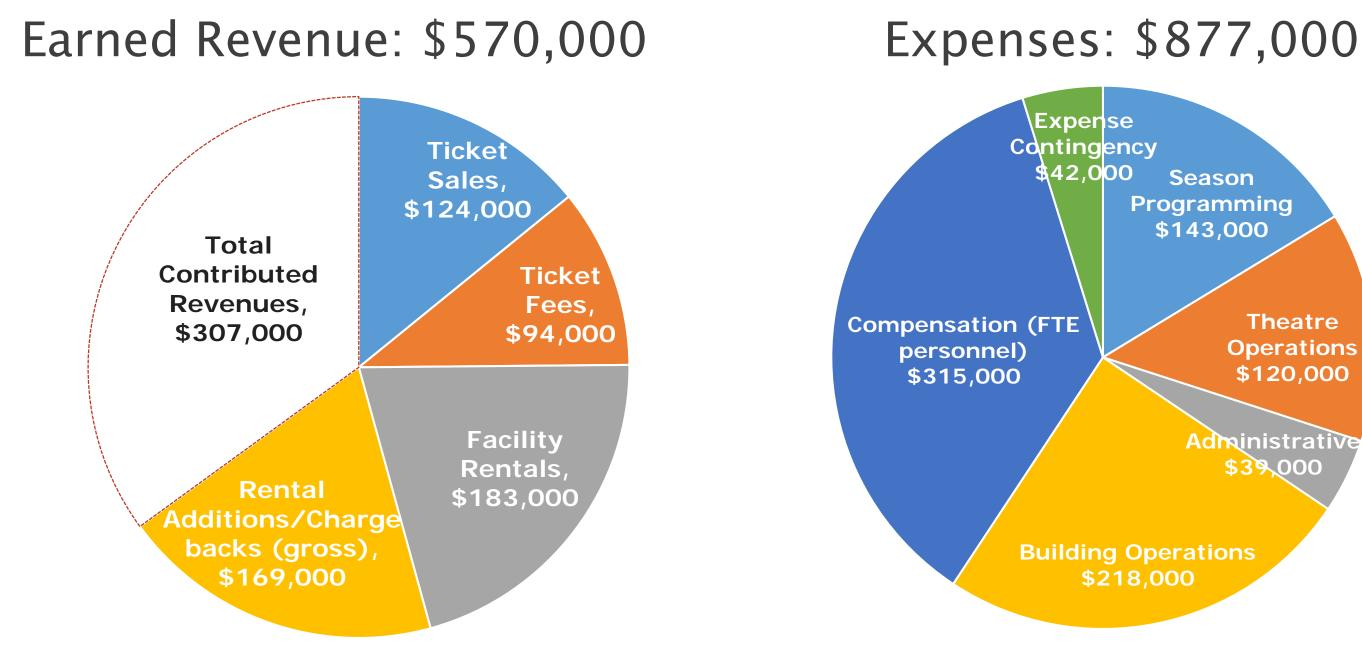
Community theatre and music

Culturally-specific organizations

*Use days include rehearsals, technical days, performances, and events

CHEURAL

The operating model assumes an operating budget of <\$1M with cost recovery of 65%



Season Programming \$143,000

> Theatre **Operations** \$120,000

Administrative \$39,000

Building Operations \$218,000



Success for a new performing arts facility in Elk Grove is...

A creative outlet providing arts exposure for all residents A place that supports the local arts organizations and artists





✓ Market potential ✓ Demonstrated Need ✓ Site opportunity ✓ Unity of vision and purpose

✓ Commitment of leadership



DRAFT PROJECT COSTS – CIVIC CENTER SITE

SMALL 65,000 SF	LARGE 90,000 SF
\$28M	\$39M
\$18M	\$26M
\$3M	\$3M
\$2M	\$2M
\$51M	\$70M
SMALL	LARGE
\$5M	\$6M
\$56M	\$76M
SMALL	LARGE
\$6M	\$8M
\$20M	\$29M
\$82M	\$113M
	65,000 SF \$28M \$18M \$3M \$2M \$51M \$51M \$51M \$5M \$56M \$56M \$56M \$6M \$20M

*Project costs shown in 2018 dollars *Costs/sf based off of recent construction estimates from 2018 projects being development



LIBRARY Small Option: 45,000 sf Large Option: 60,000 sf

THEATER Small Option: 20,000 sf Large Option: 30,000 sf

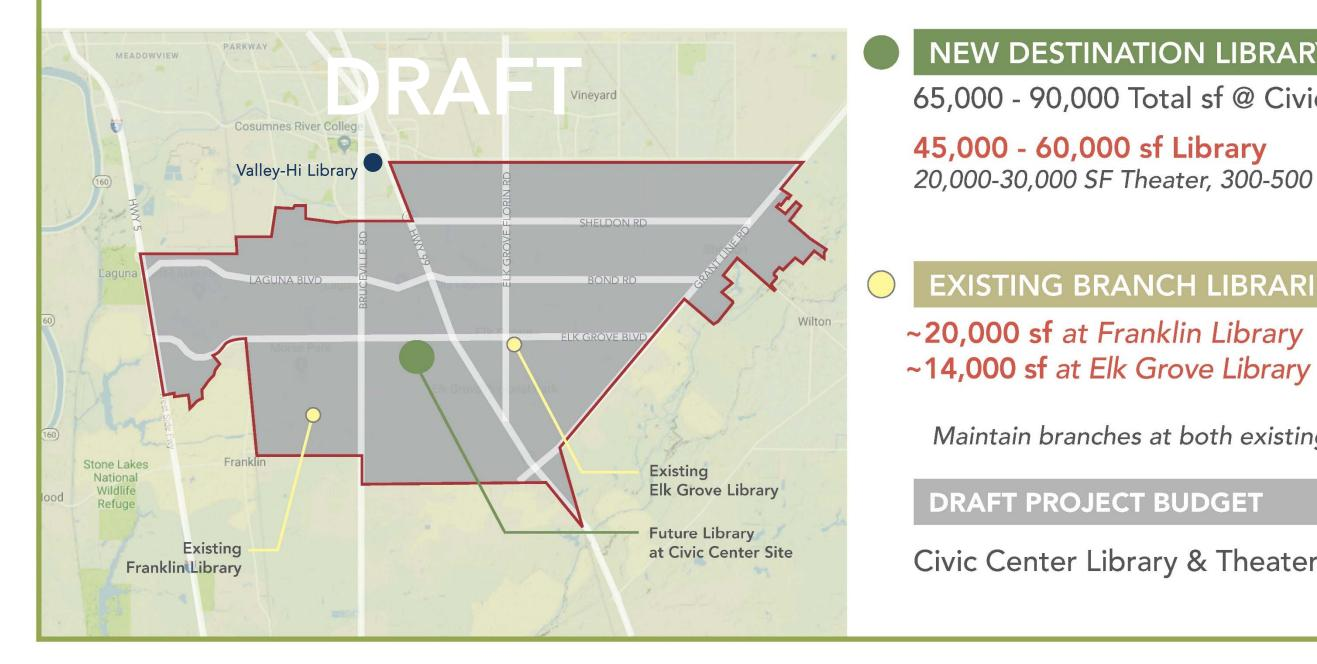


LIBRARY

INTERIM PHASE

3 LIBRARIES:

1 DESTINATION AND 2 EXISTING BRANCH LIBRARIES



SYSTEM STRATEGIES

NEW DESTINATION LIBRARY & THEATER

65,000 - 90,000 Total sf @ Civic Center Site

20,000-30,000 SF Theater, 300-500 fixed seats

EXISTING BRANCH LIBRARIES

Maintain branches at both existing libraries

Civic Center Library & Theater: \$82-113M

<u>FLK GROVE LIBRARY & CULTURAL ARTS FAC</u>

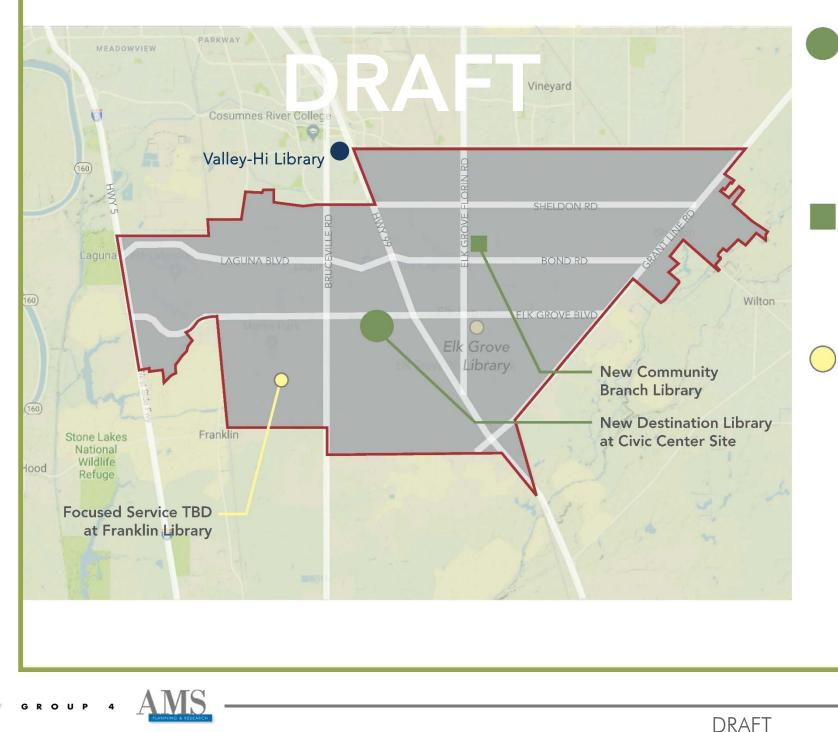
LIBRARY



PROPOSED STRATEGY

2-3 LIBRARIES:

1 DESTINATION AND 1-2 BRANCH LIBRARIES



NEW DESTINATION LIBRARY & THEATER

45,000 - 60,000 sf Library 20,000-30,000 SF Theater, 300-500 fixed seats

NEW COMMUNITY BRANCH LIBRARY

25,000 - 30,000 sf on Elk Grove east side

EXISTING BRANCH LIBRARIES

20,000 sf at Franklin Library (Focused service TBD) Repurpose Elk Grove Library (Services relocated to new east side branch)

DRAFT PROJECT BUDGET

Civic Center Library & Theater: \$82-113M Future east side branch library: \$33-38M Project budget: \$32-37M Site acquisition: \$1M

32

SYSTEM STRATEGIES

65,000 - 90,000 Total sf @ Civic Center Site

FLK GROVE LIBRARY & CULTURAL ARTS FACIL





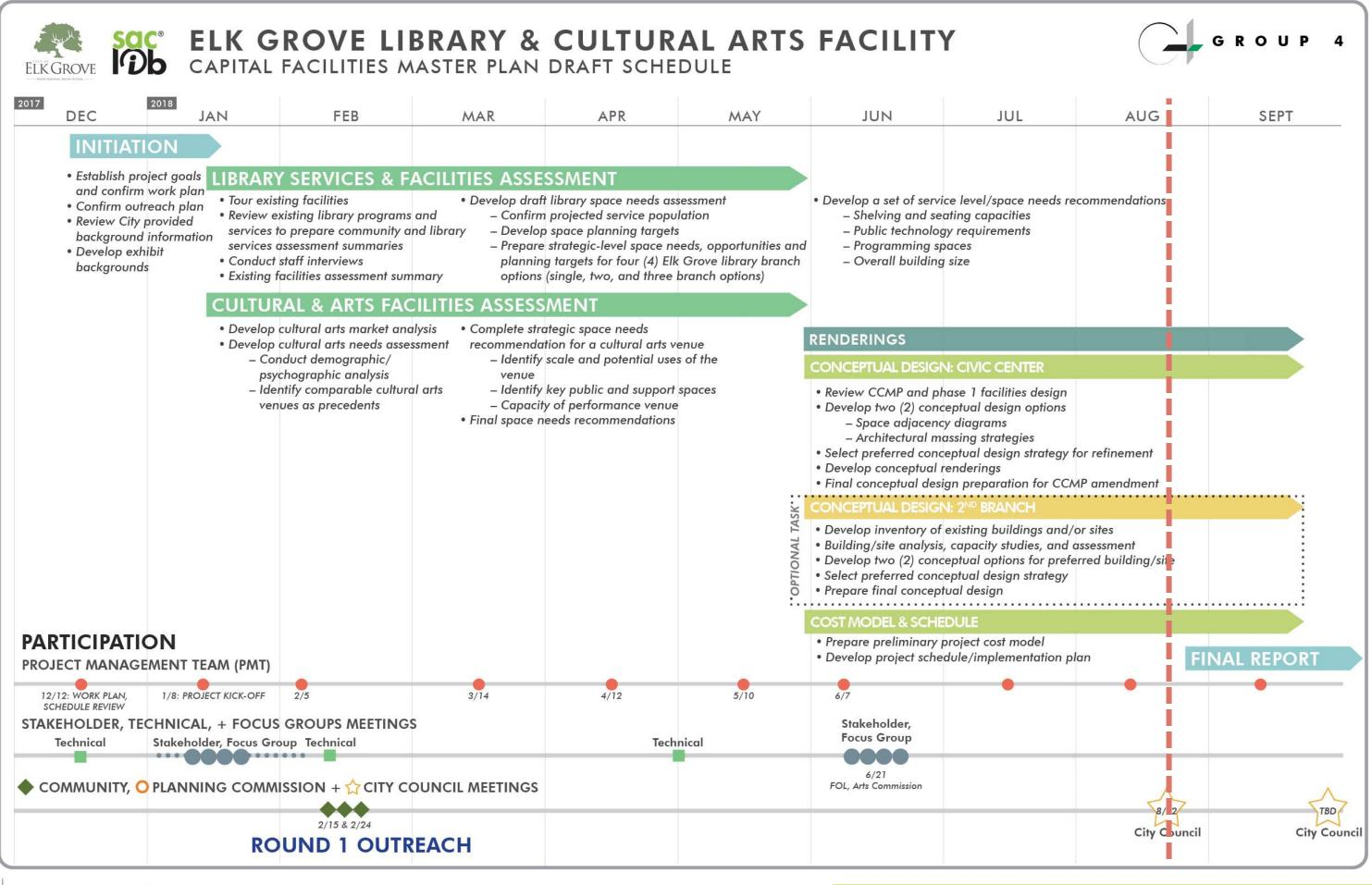






AGENDA

- 1. Project and Schedule Updates
- 2. Elk Grove Libraries Today
 - a. Facility Assessment and Usage Data
 - b. Customer Mapping
- 3. Community Outreach Summary
- 4. Elk Grove Libraries: Draft System Strategies
 - a. Options Review
 - b. Civic Center Site Recommendations
- 5. Next Steps



35

ELK GROVE LIBRARY & CULTURAL ARTS FACILITY M.P.

GROUP 4 AN